

National Center for HIV/AIDS, Dermatology and STDs (NCHADS)

របាយការណ៍ប្រចាំត្រីមាស ស្តីពីការគ្រប់គ្រងករណីអេដស៍សកម្ម ប្រចាំត្រីមាសទី ២ ឆ្នាំ ២០២១

B-IACM Quarterly Report, Q2, 2021

I. Introduction:

B-IACM has been a cornerstone strategy for the national HIV program. With the objective of B-IACM to leverage existing strategies and approaches for case detection, immediate ART enrolment and retention in HIV care to achieve the global 95-95-95 targets by 2025.

B-IACM was initiated in 2014 in Siem Reap and Battambang provinces and scaled up to 25 provinces (56 operational districts) by Septemeber, 2020.

The Group of Champoin(GoC), has play very important role in coordinating and networking for implementation of Boostsed Integrated Active Case Management.(B-IACM) As the member of GoC, the Case Management Coordinator (CMC) and Case Management Assistant (CMA), have actively work in routine for collecting data and record in database.

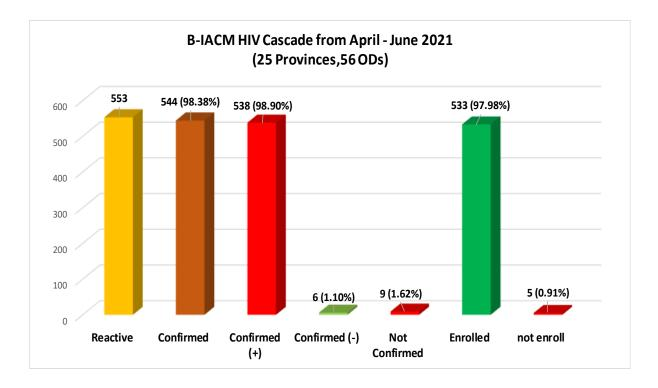
II. B-IACM Coverage.

The B-IACM coverage ar in 25 provinces (56 ODs) as June, 2021

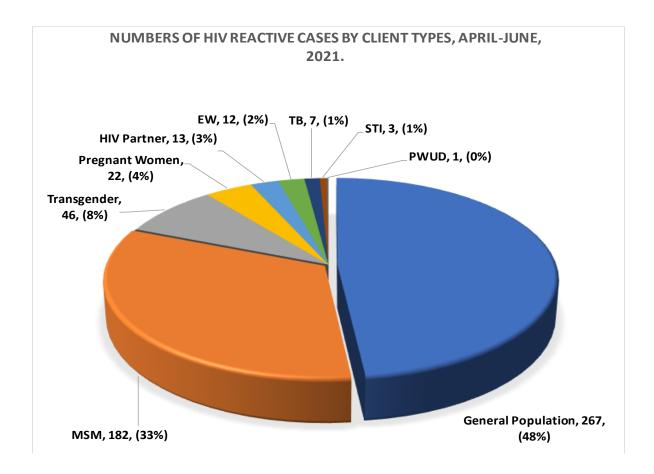


III. Program Achievement.

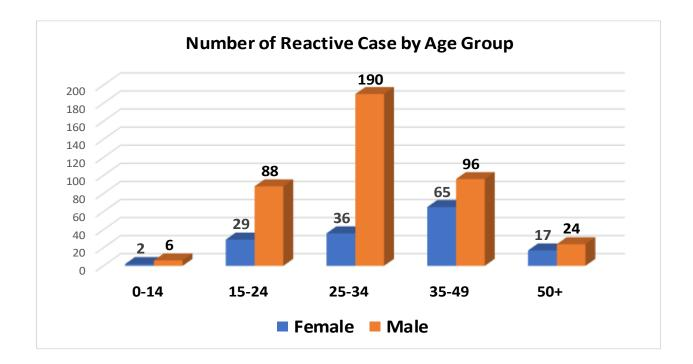
The B-IACM HIV cascade of quarter 2, 2021. Based on data send by CMCs, (Case Management Coordinator), CMAs, (Case Management Assistant) from 25 provinces (56 ODs), There were **553** of new HIV cases detected (new reactive cases) during this Quarterly Report covering period from 1 April to 30 June 2021). Among those reactive cases came for the confirmatory test with positive result at VCCT were **538 (98,98%).** There were **533 (97,98%) HIV** patients enrolled at ART services.



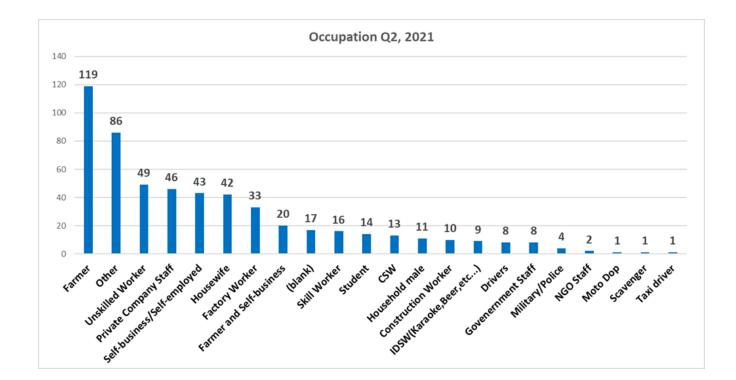
The Reactive Cases classified by Client Type and Sex. The among of **553** with a reactive result, of **48%** (N= 267) were a general population, follow by MSM is **33%** (N= 182) followed by TG: **8** % (N= 46), Pregnant Woman: **4** % (N= 22) HIV partners: **3%** (N= 13), Entertainment Worker(EW): **2%** (N=12), TB patient: **1%** (N= 7), STI: **1%** (N= 3) and PWUP: **0%** (N= 1).



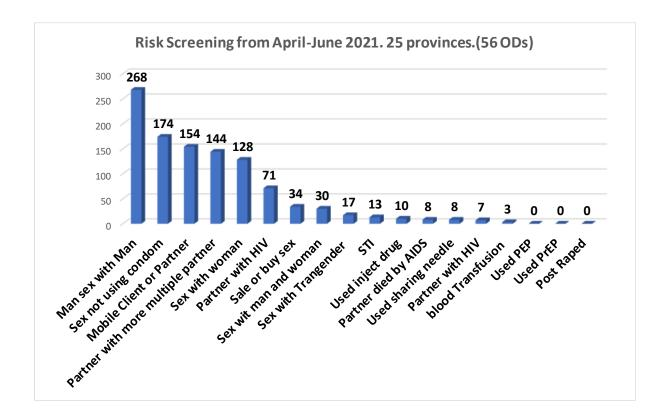
The chart below shows the number of HIV Reactive classified by group of age, from 0-14, 15-24, 25-34, 35-49 and 50 plus. from April – June, 2021. 25 provinces.(56 ODs)



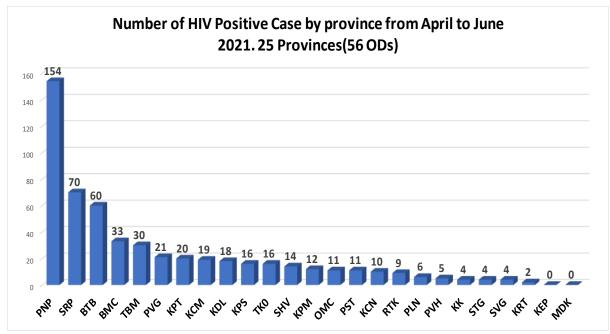
The charts belows show the number of Reactive cases by Occubation, April – June, 2021, 25 Provinces. (56 OD).



The Among the risk Screening of reactive group, we found that clients have experienced with risk behavior on MSM, Sex not using condom, mobile of their own and or their partners and their partner have more more multiple partners were among the top risk of risk behavior screening.



The chart shows the number of HIV positive case among the 25 provinces,(56 ODs) from April to June 2021. The Phnom Penh was the highest number of HIV positive, following by Siem Reap, Battambang, Banteay Meanchey, et and Kep and Mondulkiri is no HIV positive case.



IV. Chanllenges.

Although all activities have been implemented and achieved in this quarter, some issues have hampered the implementation of this strategy, including

- The B-IACM has been scaling up covering the national wide in 25 provinces with 56 ODs, but GFATM grant 2021-2023 did not approved for B-IACM/P4R activities.
- The Workshop on reviewing on progress of ACM implementation, was plan to conduct in Kampong Cham on 4-5 March, 2021 had been postponed because of 20 Feb Covid 19 in Community.
- The Refrsher Training on B-IACM Database planed in March 2021 had been cancelled due to the pandemic of Covid 19 in the community.

Moving forward. V.

- Two Refresher Training on Active Case Management Tools for CMC, CMA and relevant staff will be counducted in August 30-31 in Kampong Spue and 02-03 September, 2021 in Takeo and other two refresher training will be counducted in September, 2021.
- The Workshop on reviewing on progress of ACM implementation in other 12 Provinces.
- The Document challenges and outcomes of Active Case Management approach.

The B-IACM Team will be ongoing to provide technical support as indicated in the following:

- Provide technical support to selected ODs especially new sites. sites (Kep, Kratie, Stung Treng, Rattanakiri and Mondulkiri).
- Provide ongoing on-site coaching by phone call or online to CMCs, CMAs (new and old) on how to perform data entry correctedly.

Annex one: The table of B-IACM Cascade, April to June, 2021(25 provinces, 56 ODs)

Seen and Approved

Verified by

Prepared by

Date 6 August 2021

Mr.KONG Udom **B-IACM** National Coordinator

Dr. Ly Penhsun Director of NCHADS

Dr. Ngauv Bora Dr. Kaeoun Chetra Head of Technical Bureau Deputy Head of **Technical Bureau**

Checked by

National Center for HIV/AIDS, Dermatology and STD *****

ច្នោយការលាំប្រចាំត្រមាស ស្តីពីការគ្រប់គ្រួចករលាំអេដស់សកម្ម

(B-IACM Quarterly report)

Quarter:		2			Yèar:		2021		
ж.			Indicators						
Nº	Province	OD Name	Number of Reactive case	Number of cases confirmed HIV positive	Number of cases Confirm HIV Negative	Number of reactive case not confirm	Number of cases enrolled at ART clinic	Number of HIV + not enroll	
1		Battambang	43	39	2	2	37	2	
2		Sangke	5	5	0	0	5	0	
3	Battambang	Mongressey	3	3	0	0	3	0	
4	4	Thmor Kol	7	7	0	0	7	0	
5		Sampov Loun	7	6	. 0	1	6	0	
		Total	65	60	2	3	58	2	
6	Kampong Cham	Kampong Cham	15	15	0	0	15	0	
7		Choeung Prey	0	0	0	0	0	0	
8		Chamka Leu	2	2	0	0	2	0	
9		Srey Santhor	2	2	0	0	2	0	
		Total	19	19	0	0	19	0	
10	Pailin	Pailin	6	6	0	0	6	0	
		Total	6	6	0	0	6	0	
11		Siem Reap&AKC	63	59	1	3	59	0	
12	Siem Reap	South Nikom	5	5	0	0	5	0	
13		Kralanh	6	6	0	0	6	0	
		Total	74	70	1	3	70	0	
14		Samrong	3	3	0	0	2	1	
15	Oddor Meanchey	Anlong Veng	8	8	0	0	8	0	
	the second second	Total	11	11	0	0	10	1	

[16		Chaktomok	60	58	0	2	58	0
가	17		Pursenchey	8	8	0	0	8	0
F	18	-Phnom Penh	Mekong	62	62	0	0	61	1
F	19		Dangkor	1	1	0	0	1	0
	20	(B)	Bassac	25	25	0	0	25	0
F		1	Total	156	154	0	2	153	1
Γ	21		Mongkul borey	18	17	0	1	17	0
Γ	22		Poi Pet	10	10	0	. 0	10	0
Γ	23	Banteaymeanchey	Thmor Pouk	2	2	0	0	2	0
Γ	24		Phrehnet Phreah	4	4	0	0	4	0
Γ			Total	34	33	0	1	33	0
	25	Pursat	Sampov Meas	11	11	0	0	11	0
		Fulsat	Total	11	11	0	0	11	0
	26	-Sihanouk Ville	Sihanouk	15	14	1	0	14	0
			Total	15	14	1	0	14	0
	27		Kampong Thom	6	6	0	0	6	0
	28	Kampong Thom	Baray	6	6	0	0	6	0
			Total	12	12	0	0	12	0
	29	· · · · · · · · · · · · · · · · · · ·	Kampong Speu	8	8	0	0	8	0
	30	Kampong Speu	Kong Pisey	6	6	0	0	6	0
	31 Kar	Kampong Sped	Odong	2	2	.0	0	2	0
			Total	16	16	0	0	16	0
	32	Kampot	Kampot	14	14	0	0	14	0
	33		Kampong Trach	6	6	0	0	6	0
L		des .	Total	20	20	0	0	20	0
	34	· · · · · ·	Daunkeo	12	12	0	0	10	2
	35		Kirivong	3	3	0	0	3	0
	36	Takeo	Angrokar	1	1	0	0	1	0
	37		Preykabas	0	0	0	0	0	0
			Total	16	16	0	0	14	2
	38	Koh Kong	Smach Mean Chey	4	4	0	0	4	0
	39		Sre Ambel	0	0	0	0	0	0
	11		Total	4	4	4 0 0 4		0	
	40	1.8	Kien Svay	1	1 0 0 1		0		
L	41	Kandal	Koh Thom	3	3	0	0	3	0
L	42		Cheay Chumneah	14	14	0	0	14	0

		Total	18	18	0	0	18	0
43		OD Kg Chhnang	11	10	1	0	10	0
		Total	11	10	1	0	10	0
44		OD Tbeng Meanchey	5	5	0	0	5	0
		Total	5	5	0	0	5	0
45	Svay Rieng	OD Svay Rieng	4	4	0	0	4	0
46		OD RomeasHek	0	0	0	0	0	0
		Total	4	4	0	. 0	4	0
47	Tbong Khmum	OD Suang	21	21	0	0	21	0
48		OD Memut	9	9	0	0	9	0
		Total	30	30	0	0	30	0
49	Prev Veng	OD Prey Veng	7	7	0	0	7	0
50		OD Pea Reang	4	4	0	0	4	0
51		OD Peam Ror	10	10	0	0	10	0
		Total	21	21	0	0	21	0
52	2 Kep	OD Kep	0	0	0	0	0	0
		Total	0	0	0	0	0	0
53	3 Kratie	OD Kratie	2	2	0	0	2	0
		Total	2	2	0	0	2	0
54	4 Stung Treng	OD Stung Treng	4	4	0	0	4	0
		Total	4	4	0	0	4	0
55	Mondulkiri	OD Mondulkiri	0	0	0	0	0	0
		Total	0	0	0	0	0	0
56	Ratanakiri	OD Ratanakiri	9	9	0	0	9	0
		Total	9	9	0	0	9	0
		Total	563	549	5	9	543	6
				97.51 %	0.89 %	1.60 %	98.91 %	1.09 %

Phnom Penh 26 July, 2021



Checked by: Chief of Technical Bureau Verified by: Vice Chief of Technical Bureau

Prepared by: B-IACM Team

Mr. LY Sokny

Dr. Ngauv Bora

Dr. Kaoeun Chetra