# CAMBODIAN STI SURVEY 2005: Key Risk Behaviors and STI Prevalence

### NCHADS, FHI, ADB and CDC GAP

### September 12, 2006 Hotel Le Royal

## **Team members**

### Principal investigators

- Heng Sopheab, MD, MPH.
- Guy Morineau, MD, MS.
- Joyce Neal, MPH, PhD.
- Saphonn Vonthanak, MD, PhD

### Supervision Team

NCHADS FHI Cambodia US CDC-GAP NCHADS & NIPH

Drs. Mun Phalkun, Theng Thithara, They Sophalla, Lon Say Heng, Chan Navy, MA. Khiev Nareth, MA. Chhouk Sam, Ms. Kao Chantha, Ms. Seng Sopheata and Mr. Mam Sovatha,

### Laboratory

Dr. Lok Bunthay and Mr. Nheb Simong, National STD Clinic

### Management

- H.E. Dr. Mean Chhi Vun, NCHADS Director
- Dr. Ly Penh Sun, NCHADS Deputy Director

## **Primary Objective**

 To determine the prevalence of Neisseria gonorrhoeae, Chlamydia trachomatis, Treponema pallidum, HIV, and related risk behaviors among specific sentinel groups.

## **General Methodology**

Survey conducted from March-August 2005

- Three sentinel groups surveyed:
  - Brothel-based female sex workers (FSW)
  - Policemen
  - Men who have sex with men (MSM)
- Behavioral data collected through face-toface interviews

## **Specimen transportation and storage**

- Whole blood centrifuged and aliquoted at each survey site
- Urine, swabs, and blood were stored at 4°C in the field and transported to Phnom Penh within 48 hours
- All specimens were stored at 4-6° C at the National STD Clinic laboratory until being tested
- Urine and swabs were tested within 4 days of collection

# Sampling

FSW	Cluster sampling of brothels in 3 provinces: Phnom Penh, Siem Reap, Banteay Meanchey; and
	All brothels selected in 5 provinces: Kg Cham, Prey Veng, Battambang, Koh Kong, Sihanouk Ville
	All FSW in selected brothels were sampled (take- all approach)
Police	Cluster sampling of police posts and stations in all 8 provinces.
	Random sampling of 8 policemen in each cluster selected.
MSM	Respondent driven sampling in 3 provinces: Phnom Penh, Battambang, and Siem Reap

# Sample sizes by province and survey group

Province	FSW	Police	MSM
Phnom Penh	190	157	299
Kampong Cham	116	67	
Prey Veng	100	74	
Battambang	179	57	124
Banteay Meanchey	88	61	
Siem Reap	101	73	124
Koh Kong	82	54	
Sihanouk Ville	225	80	
	1081	623	547

# **Analysis methodology**

- Weight for differences in selection probability were calculated and applied
- Analysis of risk behaviors related to STI was performed for "any STI" which included one or more of the following:
  - Genital gonorrhea, genital chlamydia, or syphilis (FSW and police)
  - Genital or rectal gonorrhea, genital or rectal chlamydia, or syphilis (MSM)

## Laboratory Methodology

#### Specimen collection:

- Nurse collected venous blood from all participants
- FSW self-collected vaginal swabs
- Police provided urine sample
- MSM self-collected rectal swabs and provided urine sample

### Laboratory testing:

- Swabs and urine samples tested for Neisseria gonorrhoeae (NG) and Chlamydia trachomatis (CT) by BDProbeTec<sup>™</sup> strand displacement amplification assay
- Venous blood tested for syphilis (RPR + TPPA)

### Quality control:

 All NG- or CT-positive and 10% of negative specimens retested by real-time PCR by US CDC (Atlanta), considered as the gold standard for comparison

# **Definitions**

- Sweetheart: "romantic" partner who does not live with respondent. A sweetheart relationship does not necessarily involve sexual intercourse (non marital and non commercial).
- Casual partner: sexual partner who is neither living with, married to, or sweetheart of the respondent.



## **Demographic characteristics of FSW**

Age		
	15-19	10.3 %
	20-24	45.1 %
	25-29	26.1 %
	30+	18.6 %
	Mean	25 years
Marital status		
	Married living together	3.2 %
	Married not living together	2.2 %
	Divorced	47.1%
	Widows	4.1%
	Never married	43.3%
Schooling		
	No formal education	43.6%
	Primary school	47.2%
	Secondary school	9.2%
	Mean	2.4 years

## **FSW mobility**

Number months living in current city		
< 6 month	25.4 %	
6 to 11 months	12.9 %	
12 months or more	61.7 %	
Mean	9.7 Months	
Number of provincial capitals lived in past year		
1	23.8 %	
2	59.1 %	
3 to 7	17.1 %	
Mean	2 Cities	
Number of communes lived in the past year		
1	13.8 %	
2	28.2 %	
3 to 9	38.2 %	
10 to 40	19.9 %	
Median	2 Khum	
Number of months spent away from family in the past year		
0	7.3 %	
1 to 11	35.1 %	
12		005
Median	12 Months	

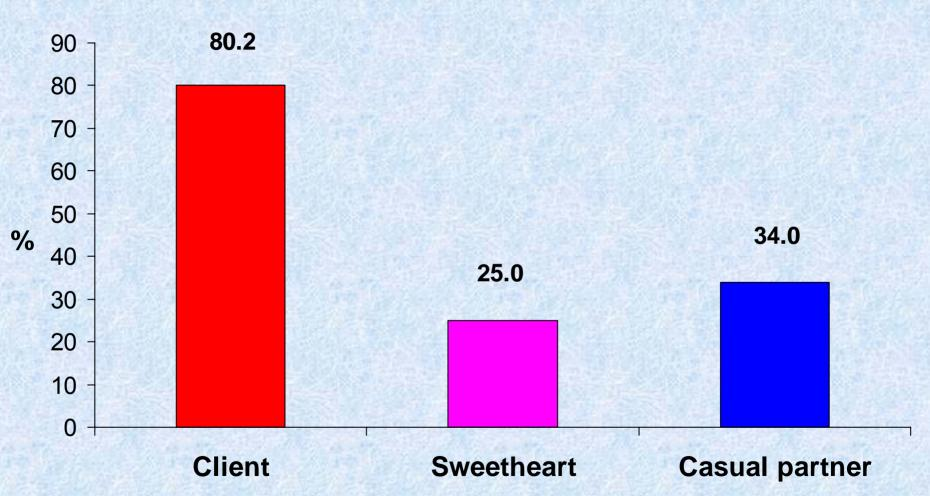
## Fertility and abortion among FSW

- 70% of FSW reported at least one pregnancy (mean number = 1.9 pregnancies)
- 40% of FSW had at least one child
- 54% of FSW reported at least one abortion (15% reported 3 or more abortions)
- Among FSW who reported having an abortion:
  - 52% had an abortion within the last 6 months
  - Mean time since last abortion was 11.3 months, median was 5 months
  - 93% reported using a medical facility for their last abortion

### FSW: Number and type of sexual partners

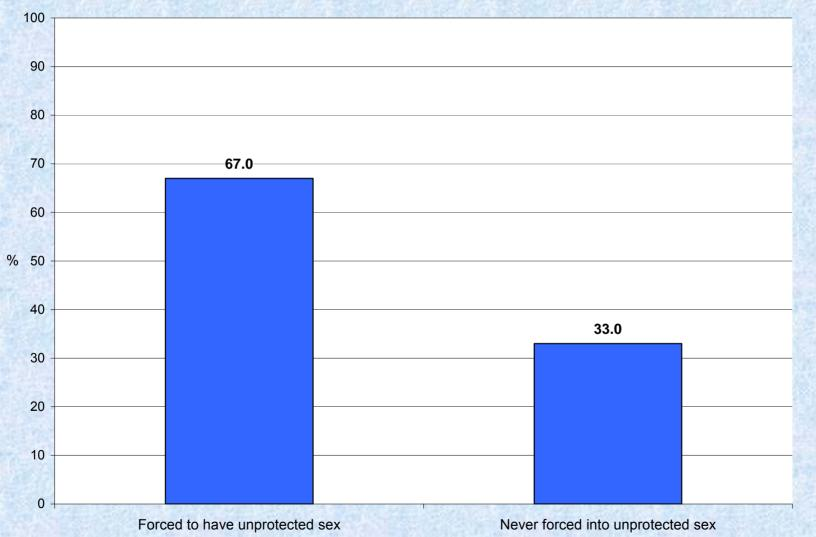
Number of clients in last working day	
0	1.3 %
1 to 3	57.8 %
4 to 10	39.3 %
More than 10	1.6 %
Mean (median)	3.5(2) clients
Number of sweethearts in the past year	
No sweetheart	42.1 %
One	36.5 %
More than 1	21.3 %
Casual partner in past month	
yes	58.1 %
No	41.9 %
Sex with MSM in past 3 months	
yes	17.6 %
No	76.6 %
Don't Know	5.7 % <sup>108</sup>

## FSW: always used condom\* by partner type



\*Condom use with clients specified in the past week; with sweethearts and casual partners in the past month Source: NCHADS, Cambodia STI Survey 2005

# Percent of FSW reporting having been forced or convinced not to use condoms, in the past week

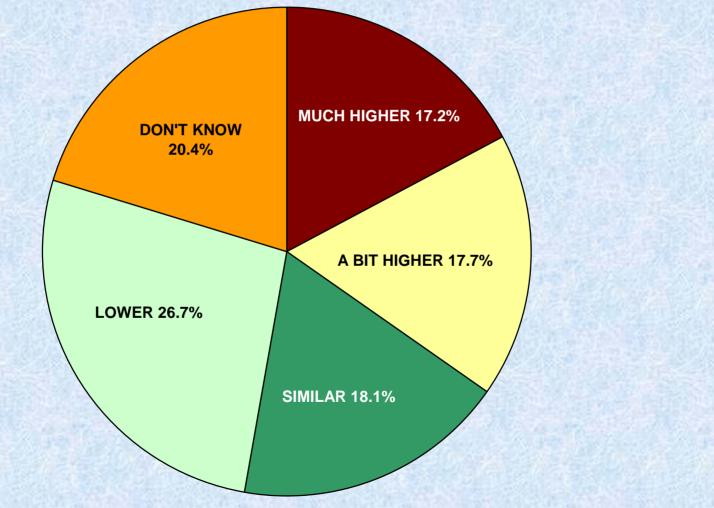


## Uptake of HIV testing services among FSW

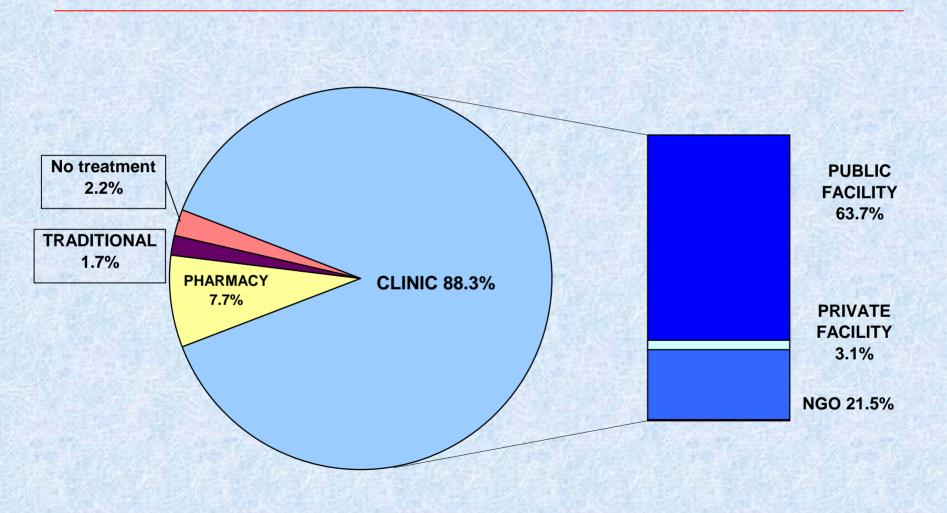
in the second	Ever tested for HIV, n (%)	680 (65.1)
	When last received HIV test result,* %	
	Never received HIV test results	31.0
	0 to 6 months ago	41.8
	7 to 12 months ago	14.0
	13 months to 2 years ago	5.7
	More than 2 years ago	7.5

\*Of those ever tested for HIV

# FSW: self-estimated risk of STI compared with other Cambodian women



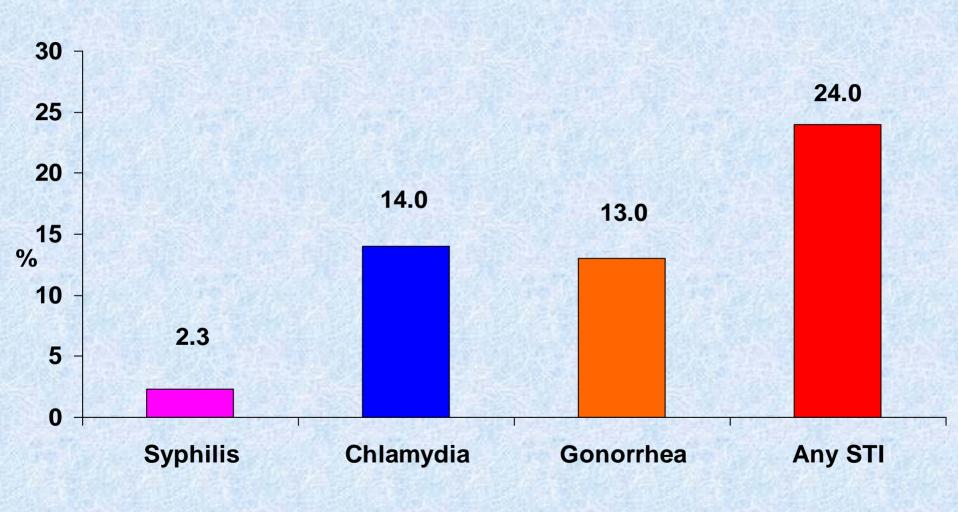
### Care seeking behaviors of FSW at last episode of STI



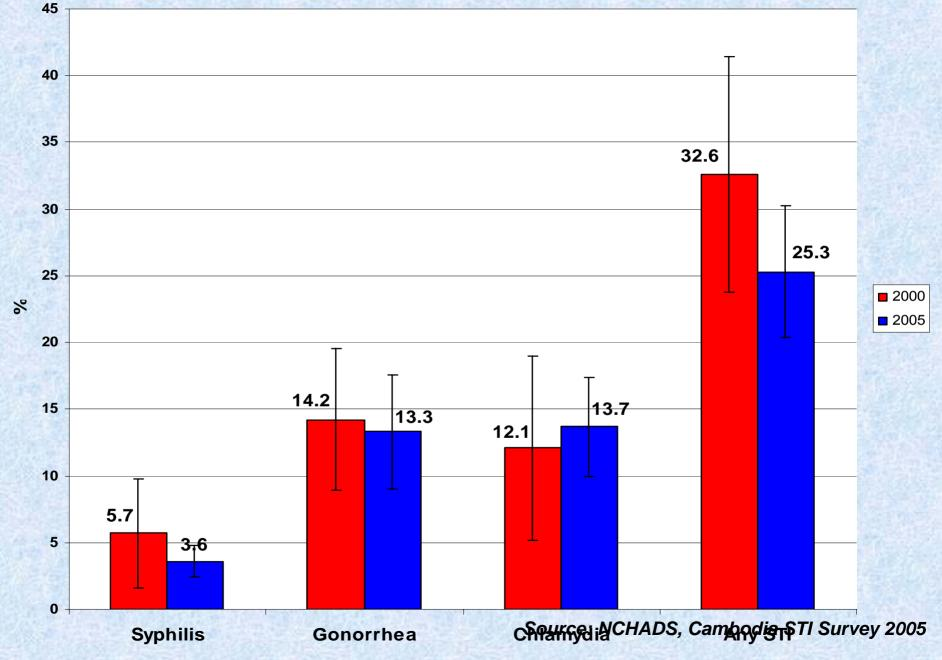
### FSW: self-reported STI in past year, and cure after treatment and duration refrained from sex at last STI episode

	%
STI past year	
Yes	47.1
No	52.9
Cured after treatment	
Yes	85.2
No	24.8
How long stopped sex at last episode of STI	
Did not stop	46.5
1 to 3 days	15.7
4 to 10 days	20.8
Until the end of treatment	4.3
Until cured	12.9

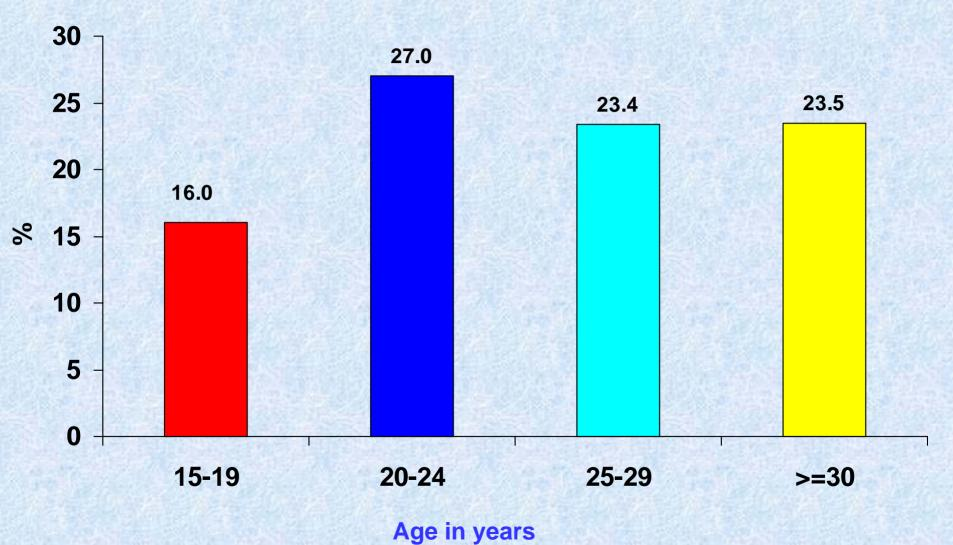
# **STI prevalence among FSW**



#### **Comparison of STI prevalence among FSW by survey year**

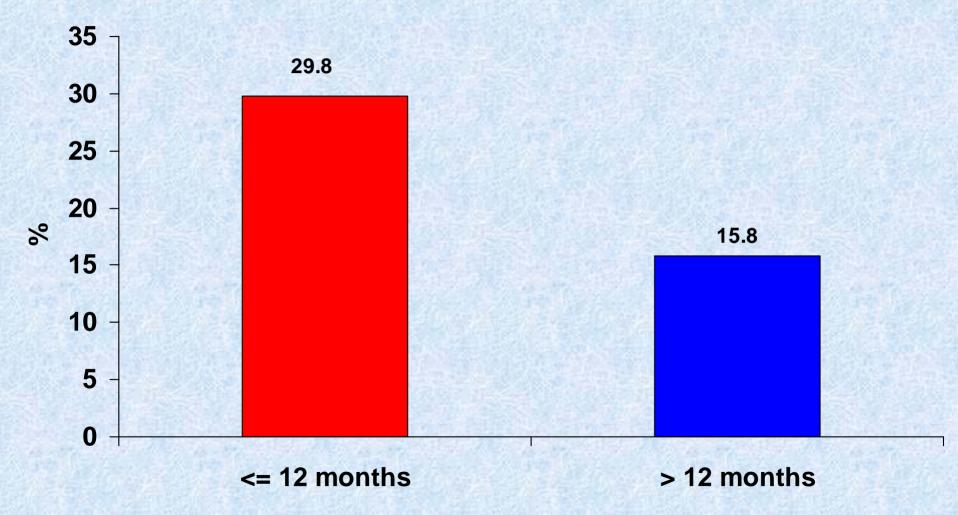


## FSW: STI prevalence by age group

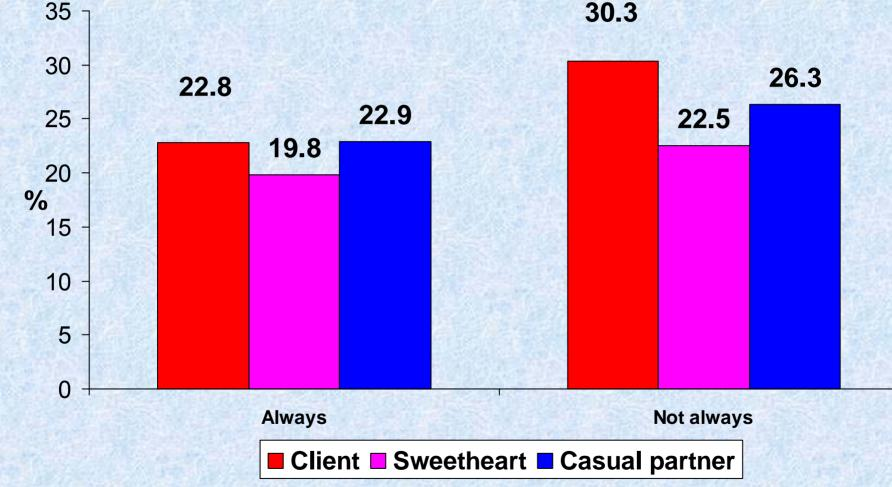


### FSW: STI prevalence by duration of selling sex

Significantly higher prevalence of STI among FSW working < 12 months (p<.001)



# STI prevalence among FSW by condom use\* and partner type



\*Condom use with clients specified in the past week; with sweethearts and casual partners in the past month. Source: NCHADS, Cambodia STI Survey 2005

# Summary and Recommendations

# **Risk behaviors among FSW**

- Prevalence of consistent condom use with clients was high (80%), but remained low with sweethearts (25%) and casual sex partners (34%)
- Among FSW who reported ever having an STI:
  - Most (88%) sought care from medical facilities—especially public clinics (64%)
  - Many (47%) continued to have sex during their last STI episode
- Abortion was common among FSW (54% reported having at least one abortion)

## **STIs among FSW**

- Prevalence of chlamydia and gonorrhea was similar.
- No significant decline in STI prevalence was observed since the 2000 survey.
- There was no significant difference in STI prevalence by age group.
- FSW who had been selling sex for 12 months or less were significantly more likely to carry an STI than those who had been selling sex for more than a year.

# **FSW: Recommendations**

- 100% condom use with clients should remain the top priority of STI prevention programs
- The 100% condom use program should maintain high coverage of public STI clinic services for brothel-based FSW
- Reproductive health services and safe abortion should be emphasized or integrated with STI services, outreach, and peer education programs.
- Complete STI treatment should be ensured.

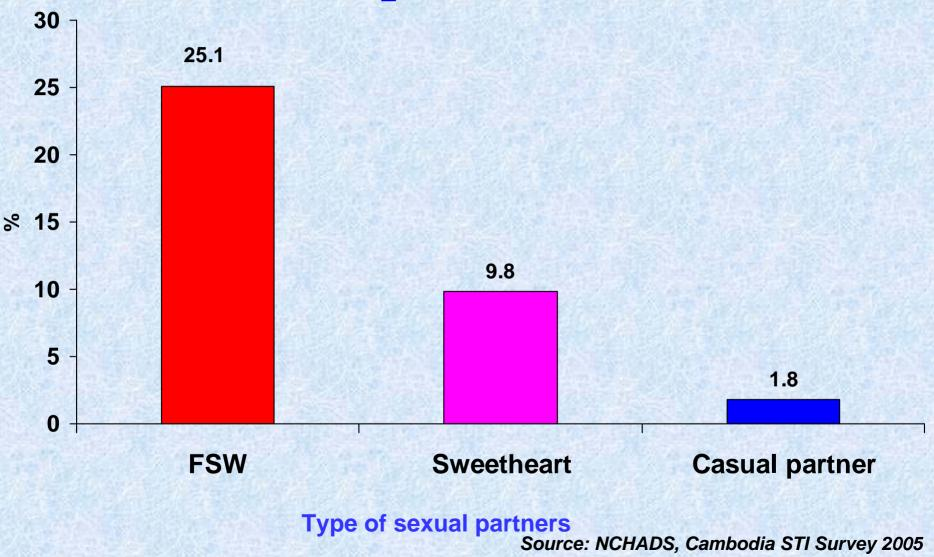
# **FSW: Recommendations (2)**

- Interventions should focus on increasing condom negotiation skills with all partners, including clients, sweethearts, and casual partners. Such interventions may be especially needed for FSW who are new to the commercial sex business.
- Because STI prevalence among FSW appears relatively stable, current intervention programs such as 100% condom program, outreach and peer education program, STI case management (including the diagnosis and treatment algorithm, and microbial resistance) should be evaluated to ensure their effectiveness.

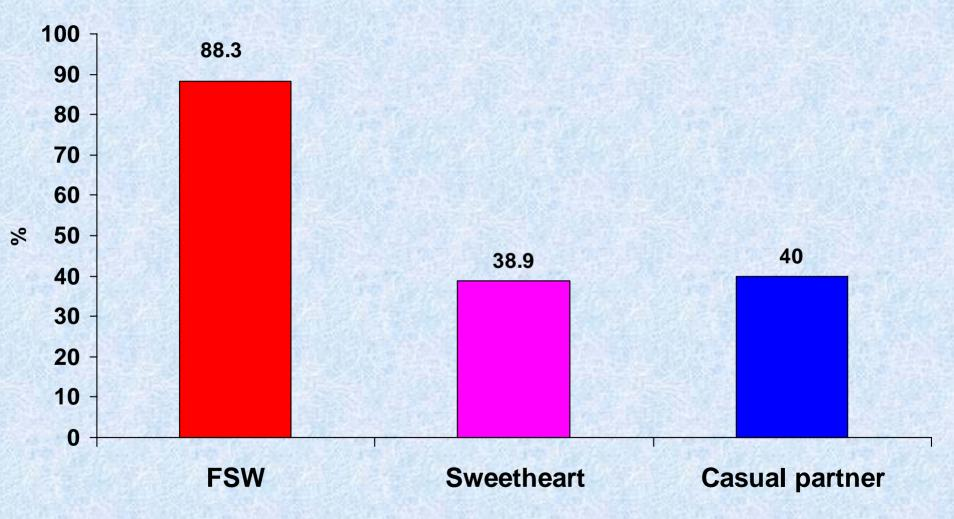
## **Demographic characteristics of police**

1.5		
	Marital status	
	Married and live together	88.6 %
	Married but live separetely	3.2 %
	Divorced / widowers	2.4 %
	Never Married	5.8 %
	Schooling	
	No formal education	0.3 %
	Primary school	11.3 %
	Secondary school	83.7 %
	University level	4.7 %
Ŕ,		
	Number of communes lived in past year	
	Never lived in other communes	85.0 %
	Lived in at least in other commune	15.0 %
	Number of months living away from family in past year	
	Never lived away from family	69.6 %
	1 to 3 months	23.4 %
	4 to 12 months	7.0 %

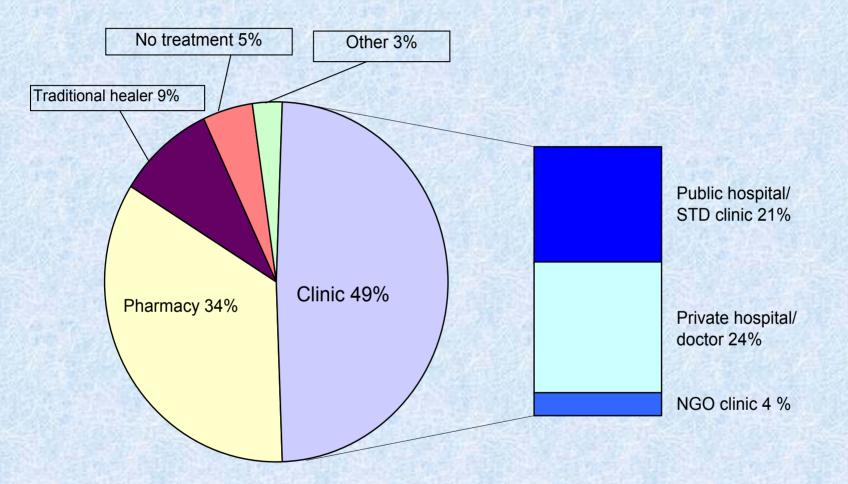
## Police by type of female sex partners in the past 3 months



## Police reported always using condoms in the past 3 months by type of sex partners



#### Care seeking behaviors of police at last episode of STI



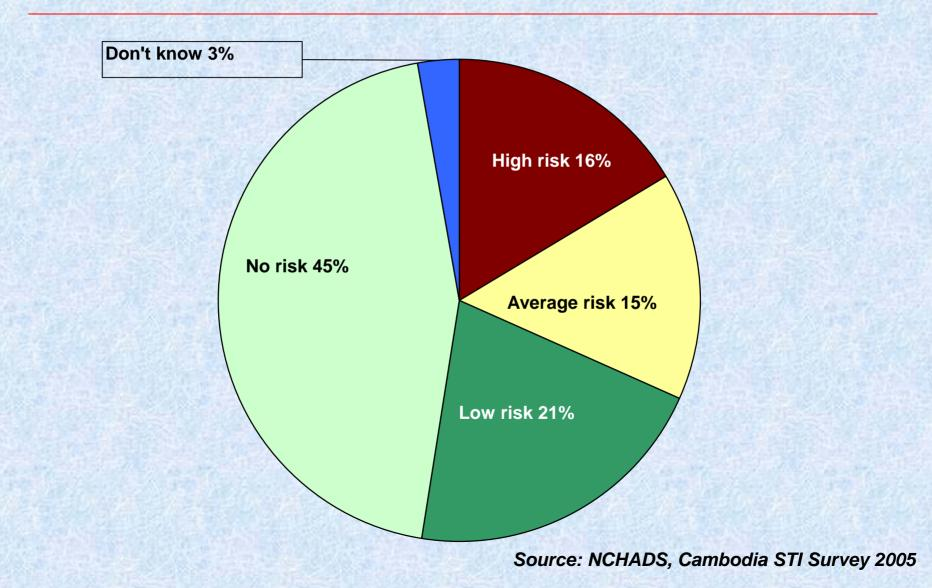
\* Only 4.7% reported episode of STI in the past year

## Uptake of HIV testing services among police

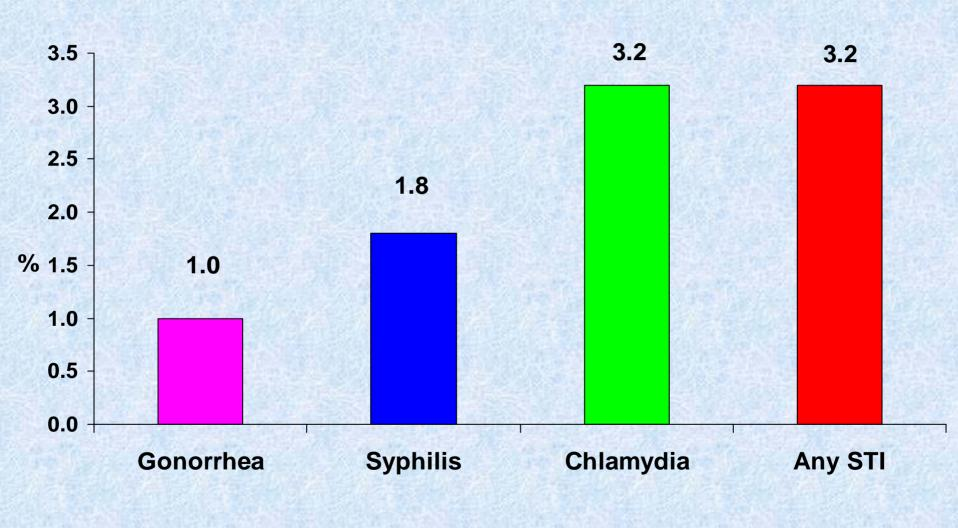
Ever tested for HIV, n (%)	411 (66.1)
When last received HIV test result,* %	
Never received HIV test results	43.9
0 to 6 months ago	7.3
7 to 12 months ago	9.3
13 months to 2 years ago	21.5
More than 2 years ago	18.1

\*Of those ever tested for HIV

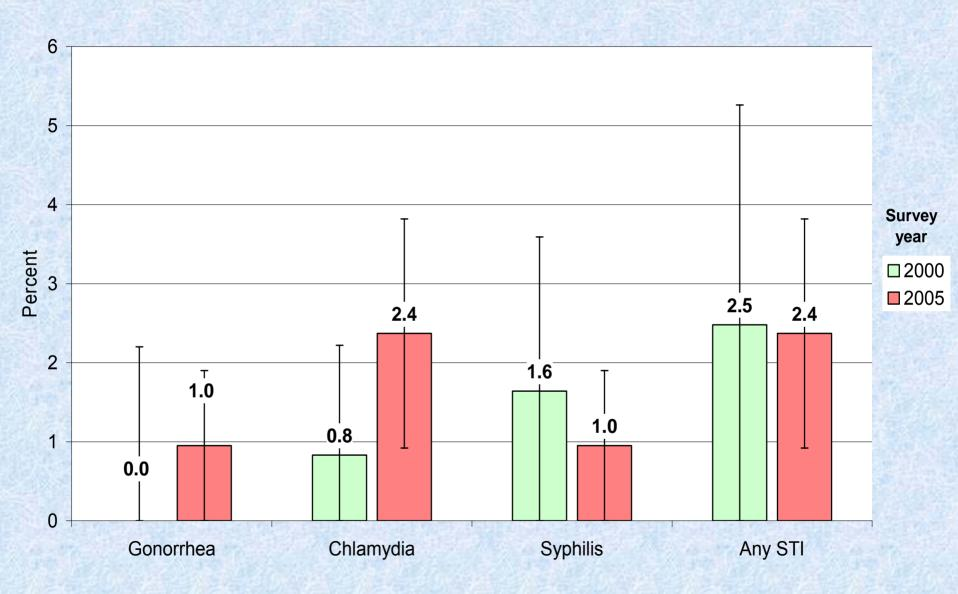
### Self-estimated risk of STI among police



## **STI prevalence among police**



#### Comparison of STI prevalence among police by survey year



For purposes of comparison, provinces include: Battambang, Kampong Cham, Sihanouk Ville, Banteay Mean Sherçe MCIPADS Campoldia STI Survey 2005

### STI prevalence among police, by sex with FSW and sweetheart\*

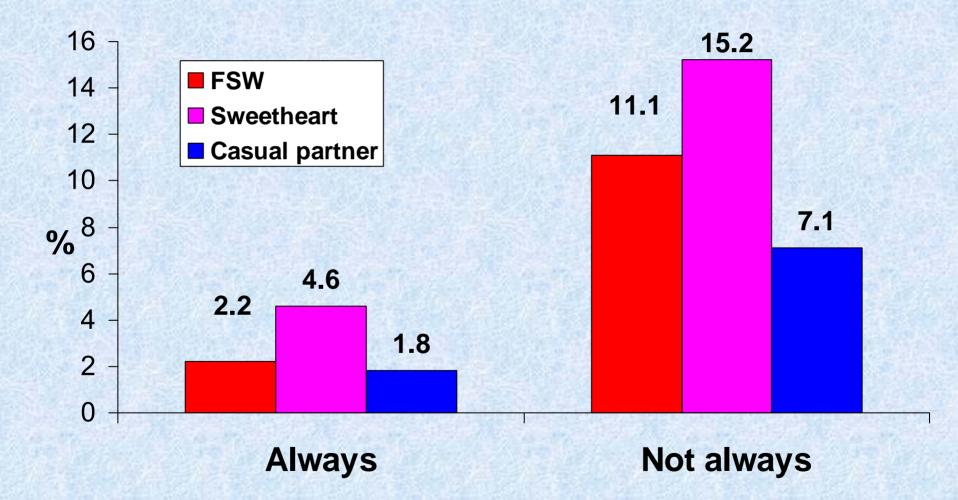


Did not have sex

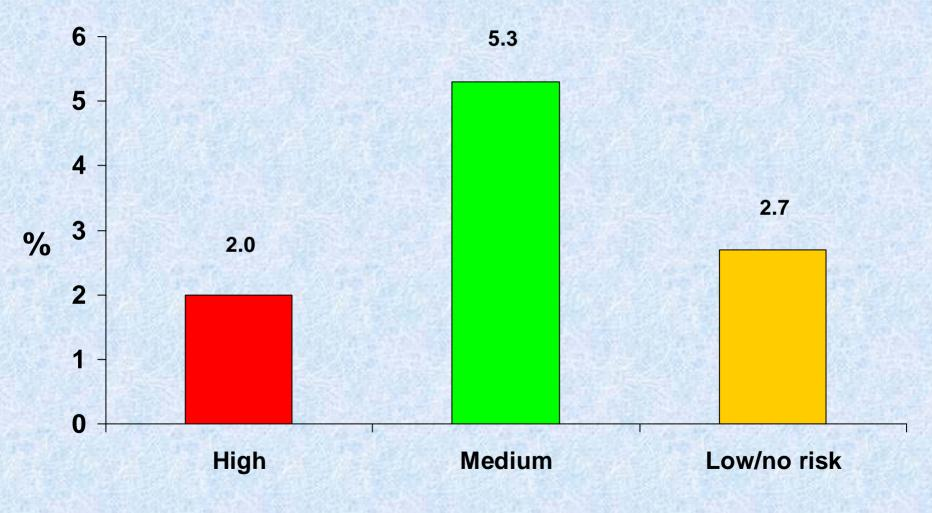
Had sex with

\* Sex with FSW specified in past year, while sex with sweetheart specified in the past 3 months. Source: NCHADS, Cambodia STI Survey 2005

# STI prevalence among police by condom use in the past 3 months



# STI prevalence among police by self-estimated risk of HIV



# Summary and Recommendations

## **Risk behaviors among police**

- Prevalence of consistent condom use with FSW (88%) was high, but still low with sweetheart (39%) and casual partners (40%).
- Many policemen (25%) reported engaging in commercial sex in the past three months.
- Among policemen who reported ever having an STI:
  - 49% sought treatment from a medical facility (21% from public STD clinics), but
  - 34% sought treatment from pharmacies.

# **STIs among Police**

- Chlamydia was the most common STI among police, but prevalence was low (3.2%).
- Comparing results of the 2000 and 2005 surveys, no significant difference in STI prevalence was observed.
- Inconsistent use of condoms and having sex with a sweetheart appear to be risk factors for STI among police.

# **Police: Recommendations**

- Consistent use of condoms should be promoted, not only for sex with FSW, but also with sweethearts and casual partners
- Public STI services should be promoted to increase awareness among policemen of their availability and to reduce dependence of policemen on pharmacies for treatment

## **MSM: Age groups and education**

Mean age: Phnom Penh 22; Provinces 24					
	Phnom Penh	Provinces	Total		
	%	%	%		
Age groups					
15-19	25.8	30.5	27.9		
20-24	39.1	51.0	44.5		
25-29	18.1	12.5	15.5		
≥ 30	17.1	6.0	12		
Schooling					
No school	14.4	2.8	9.1		
Primary school	21.1	28.5	24.5		
Seondary school	55.0	66.3	60.2		
University level	9.4	2.4	6.2		

# Marital status and living arrangement of MSM, by survey site

	Phnom Penh %	Provinces %	Total %
Marital status			
Currently married	5.4	2.8	4.2
Divorced / widowers	4.3	1.2	2.9
Never Married	90.3	95.9	92.8
Currently living with			
Wife	4.0	2.0	3.1
Parents / relatives	67.9	81.1	73.9
Friends / colleagues	16.7	11.6	14.4
Alone	11.4	5.2	8.6

## Self-identified gender of MSM, by survey site

Self identified	Phnom Penh	Province	Total
gender	%	%	%
Man	36.9	56.5	45.8
Woman S	33.8	37.9	35.7
Both	29.4	5.7	18.5

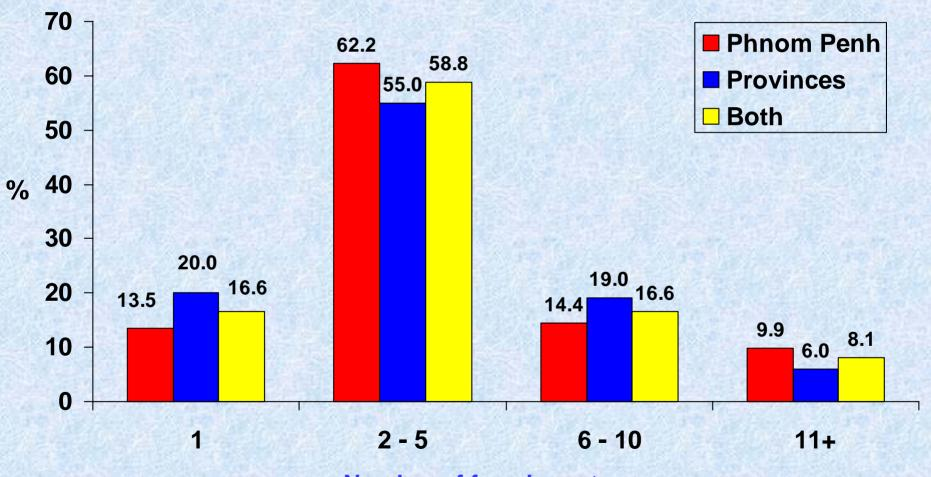
## **Profession of MSM by survey site**

PROFESSION	🔄 Phnom Penh 🧾	Province 🐇	Total
Unemployed	18.7	12.9	16.1
Student	24.8	26.5	25.5
Farmer / laborer	7.0	19.3	12.6
Seller	17.1	15.3	16.2
Private Co. / NGO worker	11.4	5.2	8.6
Hairdresser	9.7	8.8	9.3
Sex worker	5.7	2.0	4.0
Military / police / Gov staff	3.3	3.6	3.4
Motodub	2.0	2.4	2.2
Other	0.3	4.0	2.0

## Mobility of MSM, by survey site

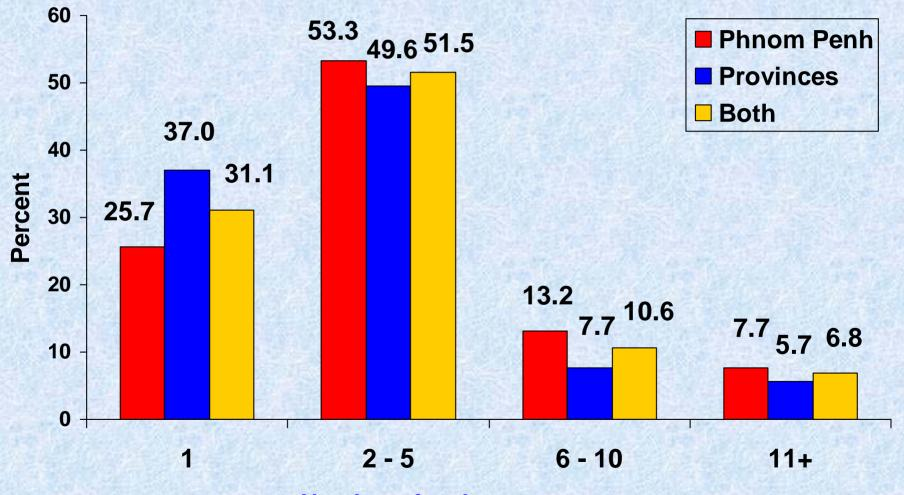
	Phno	om Penh	12	Pro	vinces	- 22	To	otal
Number of months living in current cit	у					100		
Less than 3 years	6.0	%		15.5	%		10.3	%
More than 3 years	50.7	%		14.2	%		34.2	%
All my life	43.3	%		70.3	%		55.5	%
Number of cities lived in past year								
Never lived in other cities	87.0	%		51.4	%		72.0	%
Lived in at least one other city	13.0	%		48.6	%		27.0	%
Mean	1.2	Cities		2.1	Cities		1.6	Cities
Median	1	City		1	City		1	City
Number of months living away from family in past year								
Never lived away from family	57.5	%	1	55.7	%		56.6	%
1 to 3 months	13.2	%		18.6	%		15.7	%
4 to 12 months	29.3	%		25.8	%		27.7	%
Mean	3.1	Months	33	2.8	Months		3.0	Months
Median	0	Months		0	Months		0	Months

## MSM: Number of female sex partners in the past year by survey site (n = 211)



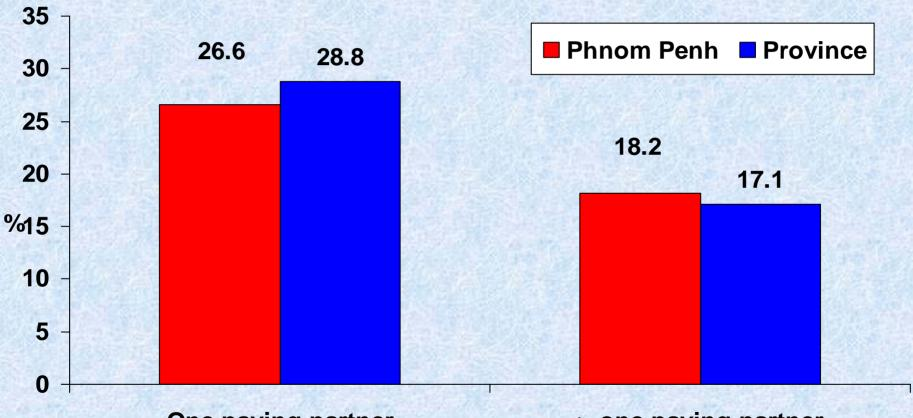
Number of female partners Source: NCHADS, Cambodia STI Survey 2005

# MSM: Number of male sex partners in the past month by survey site (n=518)



Number of male partners Source: NCHADS, Cambodia STI Survey 2005

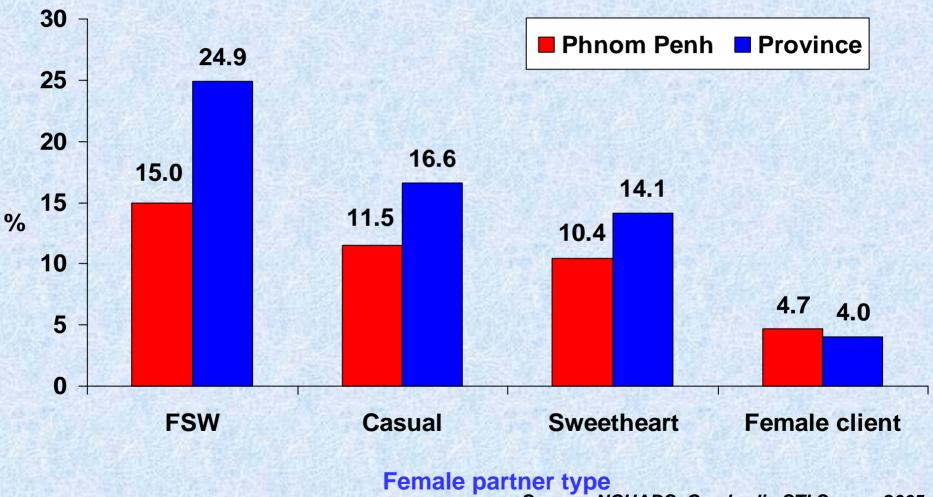
# MSM who sold sex in past week, by number of male clients and site (n=254)



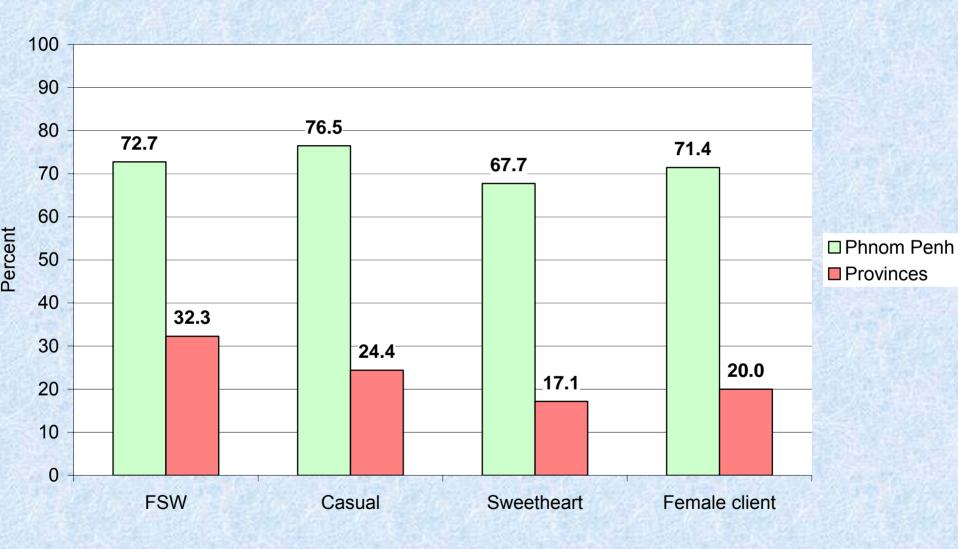
One paying partner

> one paying partner

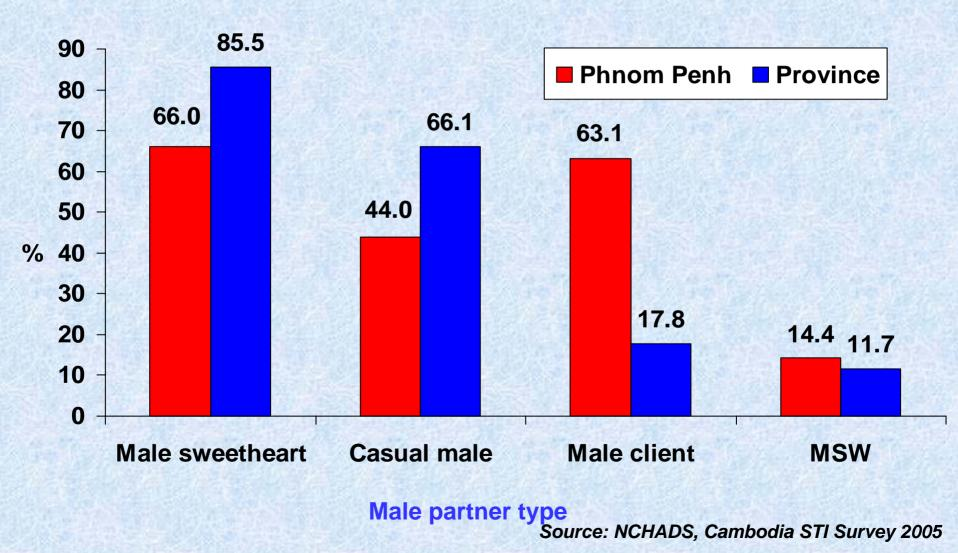
### MSM who reported sex with women in the past month, by female partner type and survey site



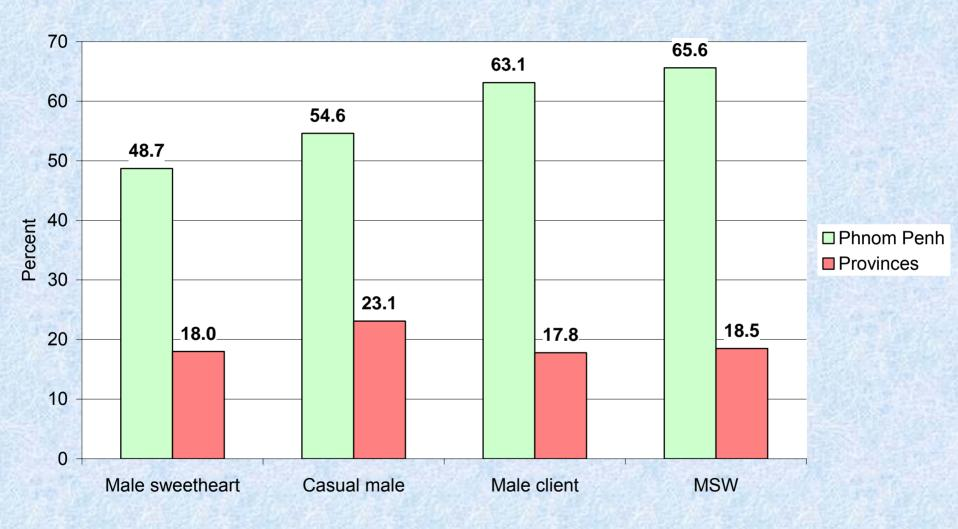
Percent of MSM reporting consistent condom use with female partners in the past month, by partner type and survey site



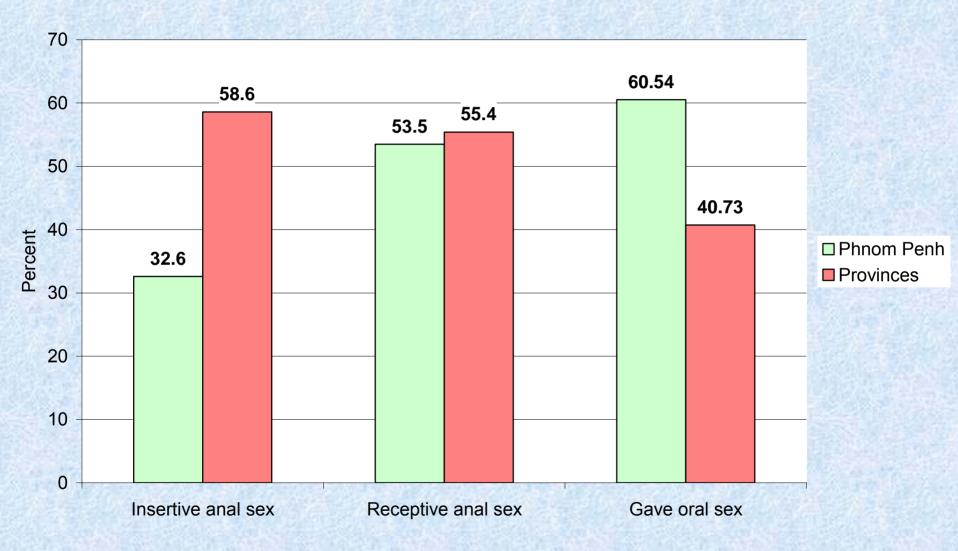
## MSM who reported sex with men in the past month, by male partner type and survey site



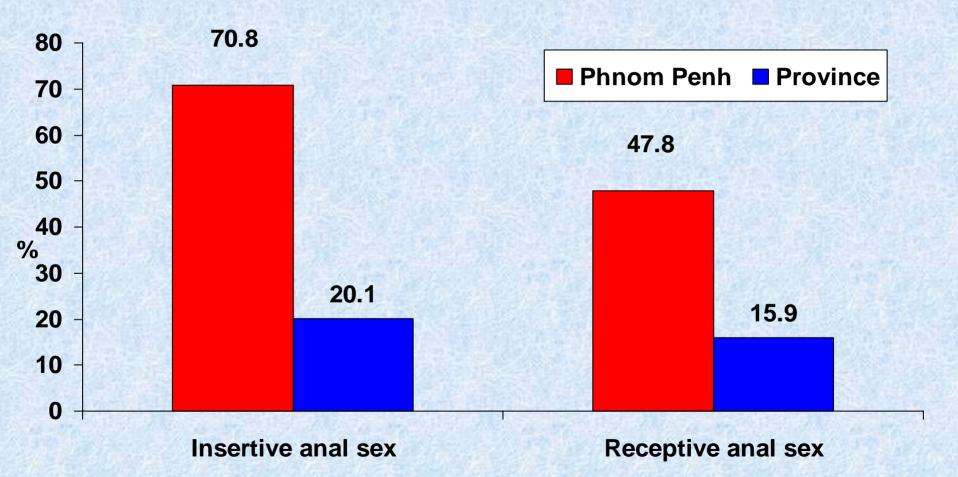
Percent of MSM reporting consistent condom use with male partners in the past month, by partner type and survey site



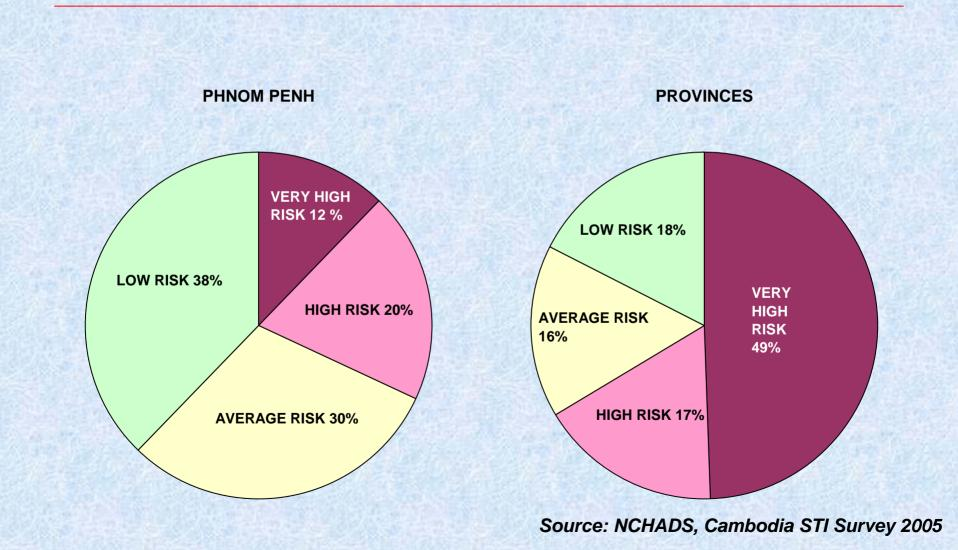
#### Male-to-male sexual behaviors in the past month, by survey site



## MSM: Always condom use in the past month by type of anal sex and site



## Self-estimated level of risk for STI reported by MSM, by survey site

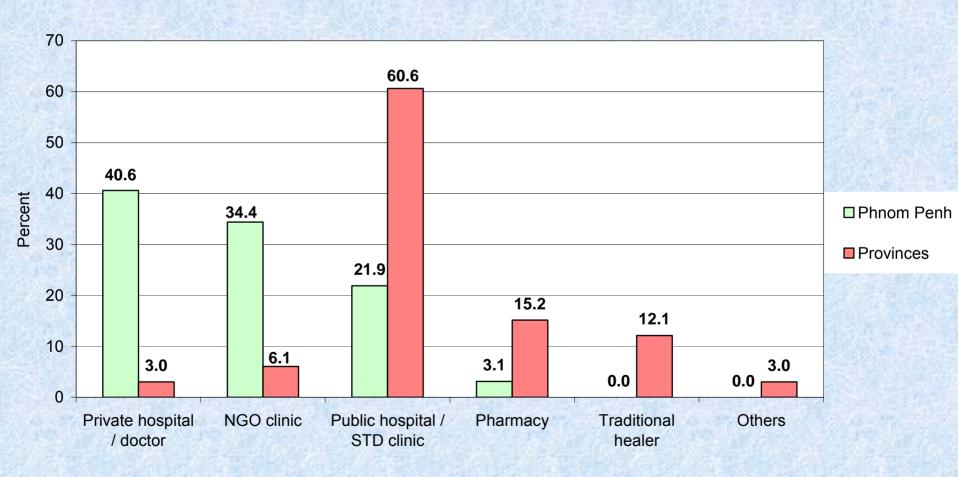


### Uptake of HIV testing services among MSM

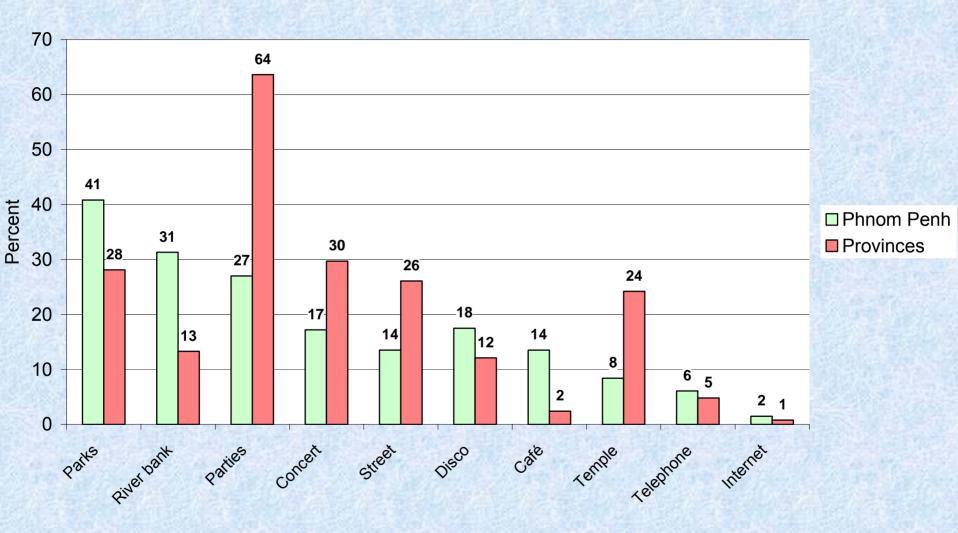
	Phnom Penh	Provinces
	n (%)	n (%)
Ever tested for HIV	202 (67.6)	185 (74.6)
When last received HIV test result*		
Never received HIV test results	4.1	3.2
0 to 6 months ago	46.4	76.2
7 to 12 months ago	19.6	7.8
13 months to 2 years ago	11.3	6.4
More than 2 years ago	18.6	6.4

\*Of those ever tested for HIV

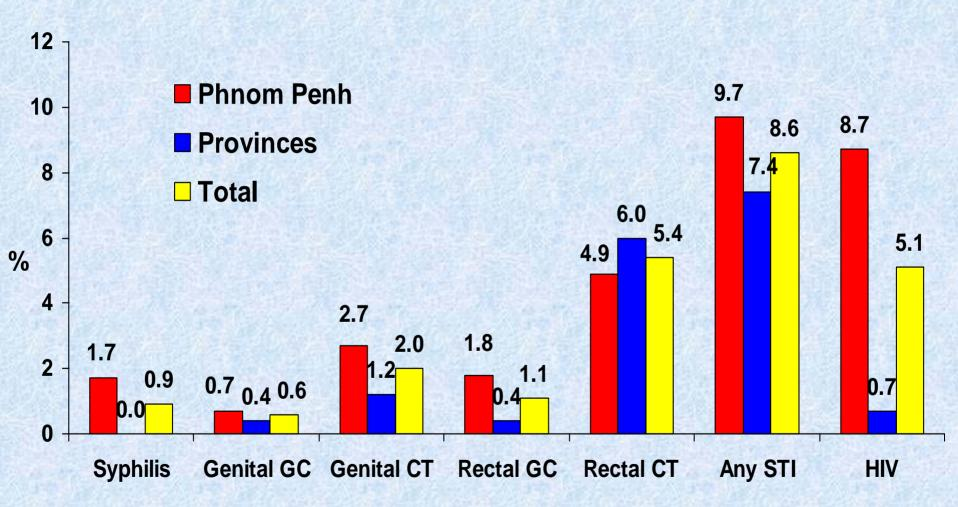
#### Places where MSM received STD treatment at last STD, by survey site



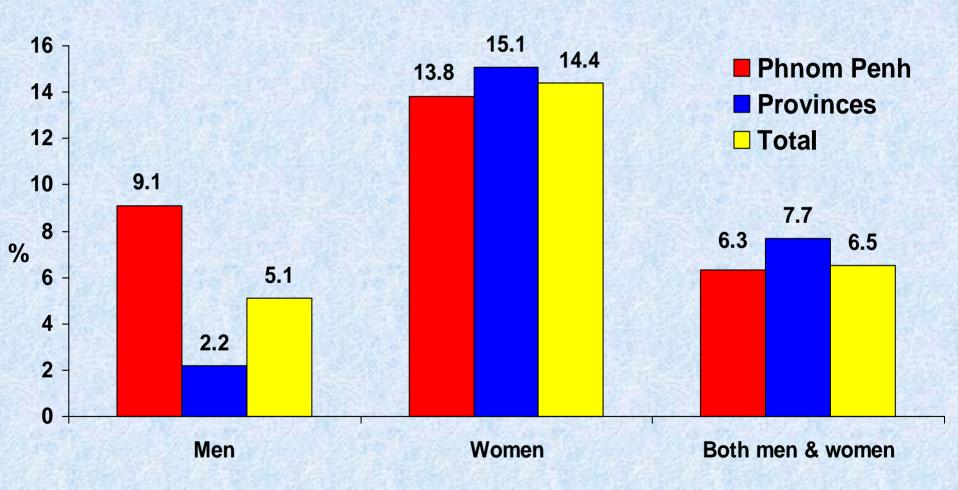
Places frequently visited by MSM when seeking partners in the past 6 months, by survey site



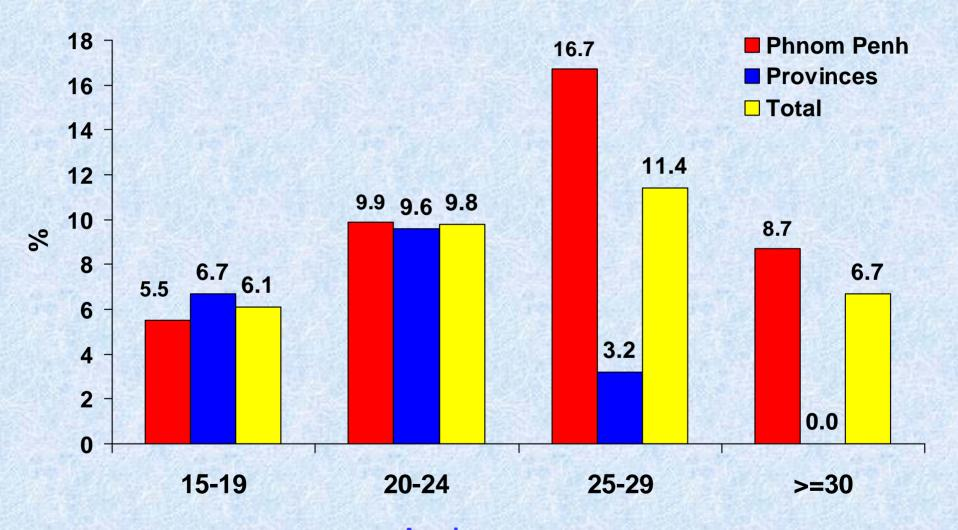
## STI prevalence among MSM by survey site



### STI prevalence among MSM by self-identified gender and survey site



## **MSM: STI prevalence by age group**



Age in years Source: NCHADS, Cambodia STI Survey 2005

# Summary and Recommendations

# **Risk behaviors among MSM**

- About half of MSM reported having multiple sex partners in the past month.
- Selling sex to clients common among MSM, but more so among Phnom Penh MSM (63%) than among MSM in the provinces (18%)
- In general, prevalence of consistent condom use was low compared with that among FSW and police
- Prevalence of condom use with either male or female partners is much higher among Phnom Penh MSM compared with MSM in the provinces
- Most Phnom Penh MSM (75%) sought STI treatment from private and NGO clinics, while most MSM in the provinces sought care from public STI clinics (61%) and pharmacies (15%)

# **STI among MSM**

- HIV prevalence among MSM was much higher in Phnom Penh (8.7%) than in the provinces (0.7%)
- STI prevalence among Phnom Penh MSM was not significantly different from that among MSM in the provinces
- Rectal chlamydia was the most common STI observed among MSM in Phnom Penh and the provinces
- Prevalence of rectal chlamydia and gonorrhea was greater than prevalence of urethral chlamydia and gonorrhea
- Prevalence of STI was higher among older MSM than among younger MSM
- MSM who identified themselves as women had a higher prevalence of STI than other MSM

# **MSM: Recommendations**

- High prevalence of HIV and STI among MSM suggests the need for specific interventions tailored for this group
- Although HIV prevalence among MSM in the provinces was relatively low, the high prevalence of rectal chlamydia and high risk behavior indicates great potential for HIV spread. Prevention interventions are urgently needed to avert an HIV epidemic, including raising awareness that HIV can be transmitted between men and that condoms should be used consistently

# **MSM: Recommendations (2)**

- Prevention messages for MSM should also include information about heterosexual transmission risk
- Outreach or interventions should be conducted in parks where many high-risk MSM congregate
- STI service providers should be informed that rectal chlamydia is the most common infection among Cambodian MSM
- STI services for MSM should be provided in a stigma-free environment and should always include rectal examination

# Acknowledgments



- Our thanks and appreciation to institutions and organizations who provide administrative, technical and financial supports and collaboration to this study
- Our appreciation to all respondents without their participation this study would have not been possible.