BSS 2003: Sexual behavior among sentinel groups, Cambodia

BSS Trends 1997-2003

National Center for HIV/AIDS, Dermatology and STDs March 24, 2004

BSS Team

Dr. Mean Chhi Vun

Dr. Seng Sut Wantha

Dr. Ly Penh Sun

Dr. Heng Sopheab

Dr. Mun Phalkun

Dr. Theng Thithara

Ms. Seng Sopheata

Ms. Kao Chantha

Mr. Mam Sovatha

Dr. Lim Yi

Dr. Mok Sokuntheary

Dr. Plang Sovadana

MA. Tep Samnang

Dr. Kim Bunna

Dr. Lay Panhavorn

MA. Mak Chanthy

Dr. Chhea Chorvann

Dr. Pamina M. Gorbach

Dr. Guy Morineau

NCHADS Director

Deputy Director

Chief of Technical Bureau

Chief of Surveillance Unit

Vice Chief of Surveillance

Surveillance Unit

Surveillance Unit

Surveillance Unit

Surveillance Unit

Chief of MRE Unit

MRE Unit

MRE Unit

BCC Unit

Chief of Planning Unit

Planning Unit

Planning Unit

Research Unit/UCLA

Consultant FHI/UCLA

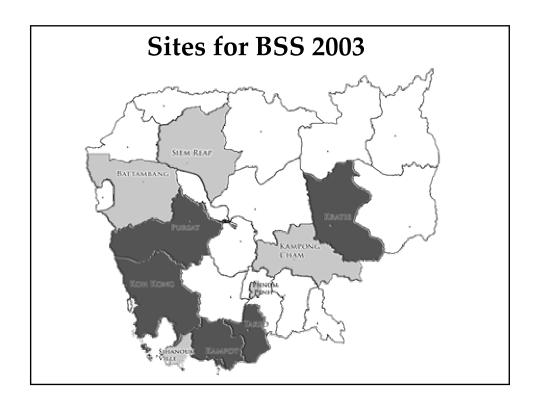
FHI Senior research and surveillance officer

BSS - Purpose

- Provide specific-year information on socio-demographic and risk behavior related to HIV/STDs
- Monitor sexual behavior of risk groups from year to year to determine trends in behavior change
- Provide baseline data for the three-year USAID funded provinces

Cambodia's BSS - Background

- In-depth epidemiology STI Prevalence & Behavior Survey 1996 first to determine risk groups and risk behaviors
- First round of BSS in 1997
- Same high risk groups every year until 2003
- Medium and low risk groups alternated as epidemic has changed



Survey Design (1)

- The 2003 BSS covered 10 provinces:
 - Original five provinces: Phnom Penh, Sihanouk Ville, Kampong Cham, Siem Reap and Battambang) – only urban
 - Five additional USAID provinces: Pursat, Koh Kong, Kratie, Takeo and Kampot
- The same sentinel groups in the original 5 BSS provinces and in 5 additional provinces
- Military and police were combined into one group with equal numbers from each and sampled independently according to the protocol from previous rounds.

Survey Design (2)

- Two-stage cluster sampling with equal probability
- · Time location sampling for moto-taxi driver
- Face to face interviews and gender matched with privacy and confidentiality ensured
- Trainings for supervisors and interviewers
- Repeated measures (key indicators such as condom use, number of partners)

Sample sizes by year and by group

BSS	Sites	Target groups	Sample size
1997	KPC, SHV, BTB, SRP, PNP	DFSW, Beer girls, Working women, Military, Police, Moto-taxi drivers, Vocational students	4,356
1998	KPC, SHV, BTB, SRP, PNP	DFSW, Beer girls, Working women, Military, Police, Moto-taxi drivers, Vocational students	4,275
1999	KPC, SHV, BTB, SRP, PNP	DFSW, Beer girls, Military, Police, Moto-taxi drivers	3,400
2000	KPC, SHV, BTB, SRP, PNP	Household Male Survey	3,166
2001	KPC, SHV, BTB, SRP, PNP	DFSWs, Karaoke & Beer girls, Military, Police, Mot-taxi drivers	2,961
2003	KPC, SHV, BTB, SRP, PNP, PST, KHK, KRT, TKO, KPT	DFSW, Karaoke & Beer girls, Mil/pol, Moto-taxi driver	4,858

Sample sizes: BSS 2003

Province	DSW	IDSW		Mil/Daliaa	M-4-4-:	Total
	DSM	Beer	Karaoke	Mil/Police	Moto-taxi	iotai
PNP	170	161	*	137	97	565
KPC	158	92	63	128	97	538
втв	154	63	95	136	92	540
SHV	172	63	91	133	94	553
SRP	168	134	30	130	92	554
PST	107	30	37	145	96	415
KHK	108	6	159	141	98	512
KRT	76	30	25	136	95	362
TKO	125	26	76	132	93	452
KPT	70	43	28	133	93	367
Total	1308	648	604	1351	947	4858

Data analysis

- Data were coded and entered into computerized database using EpiData 3
- Analysis was performed in STATA 8

Female sentinel groups

DFSW: Brothel based sex workers

IDFSW: Beer girls and Karaoke

workers

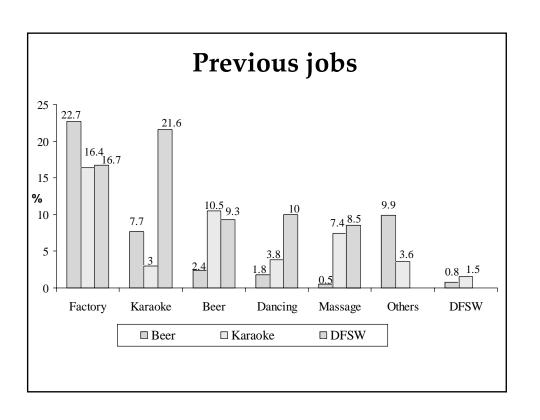
Socio-demographic characteristics

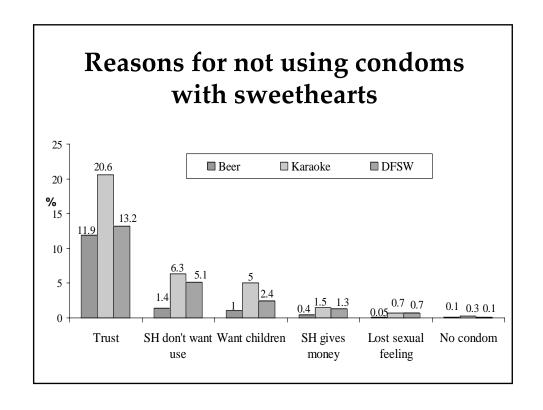
	FSWS	Beer girls	Karaoke workers
	1308	648	604
Mean age- yr (median)	23 (22)	24.8(25)	21.9(22)
Mean age at first marriage (median))17.6(17)	18.7(18)	18(18)
% Never married	51	24.4	53.9
% Divorced	47.1	45.5	41.8
% No school	41.3	12.2	22
Mean monthly income, \$(median)	86.2 (84.1)	104.5(71.8)	70.6 (51.3)
% Live with parents% Live with husband/sweetheartMean # mth in current job (median)	-	17.4	6.8
	-	31	2.8
	22.4(12)	16.4(6)	7(3)
Mean # month away from family (median)	-	41.3(24)	19.3(12)

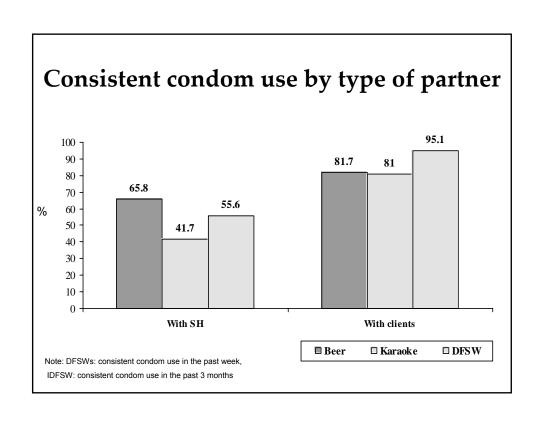
Sexual behaviors						
	FSW	Beer	Karaoke			
	1308	648	604			
Mean age at first sex (median)	17.5(17)	18.6(18)	18(18)			
Mean age first sell sex (median)	20.6(20)	-	-			
First sex partner, %						
Husband	45.8	78.5	55.7			
Sweetheart	15.7	16.8	29			
Client	34.3	3.7	12.8			
Others	4.1	1.0	3.5			
Mean # partners life time (median)	-	5.4(2)	13.7(4)			
Mean # partners last mth (median)	-	1.3(1)	2.6(2)			

Sweethearts (SH) relationship					
	FSW	Beer	Karaoke		
	1308	648	604		
6 Having SH last year	43.5	51.2	56.6		
6 Have sex with SH last year	NA*	87.3	79.8		
6 Frequency money from SH					
Never get paid	NA*	3.4	12.6		
Each sex	NA*	7.1	7.7		
Each week	NA*	14.1	7.2		
Each month	NA*	27.3	15.9		
Irregular basis	NA*	48	56.5		
6 Husband/SH's job					
Vendor	17.2	17.4	11.9		
Gov/businessmen	5.3	11	11.2		
Police	8.7	24.1	25.5		
Others	14	15.5	15.8		

	DFSW
	1308
Mean # month as sex worker (median)	22.4(12)
Mean cost per sex act (median), Riel	7990(5000)
Frequency get paid %	
Each sex	20.9
Each day	9.8
Monthly	57.8
Mean size of brothel (median)	8(6)
Mean # clients yesterday (median)	3(2)
Mean # months in current brothel (median)	10.7(5)

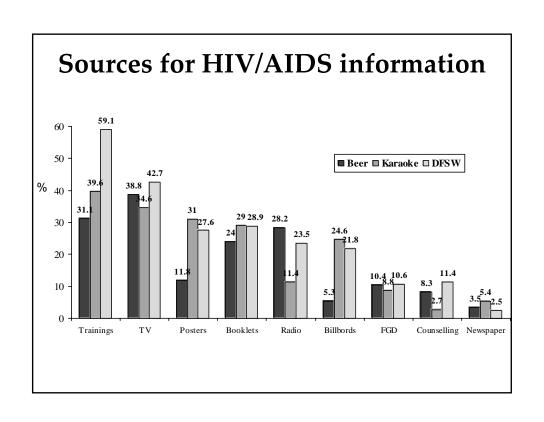


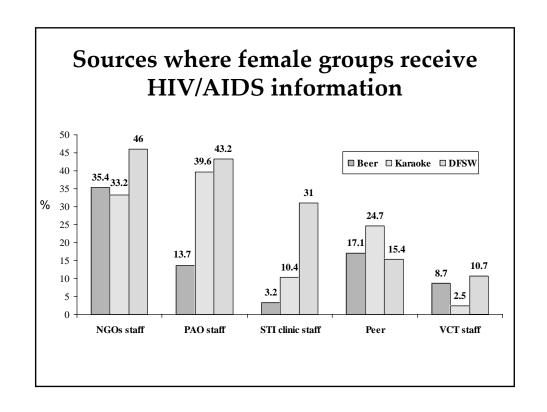


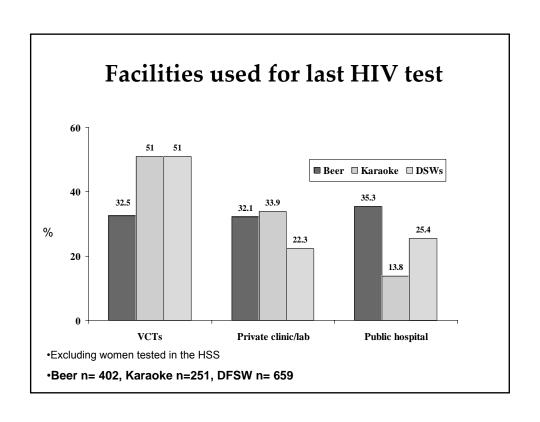


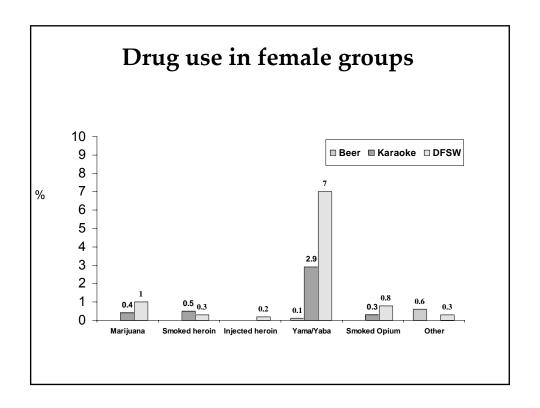
Reported vaginal discharge & care seeking at last time discharge

	Beer 648	Karaoke 604	DFWS 1308
Abnormal vaginal discharge last year	47.4	31.4	43.6
	N=276	N=210	N=513
Pharmacy	43.2	46.5	26.5
NGOs STD clinic	27	20.7	17.5
Public hospital/ clinic	12.9	15.5	47.9
Private clinic	11.2	13.5	7.6
Traditional healer	5.7	2.7	0.7
No treatment	10.2	21	4









Male sentinel groups:

Military

Police

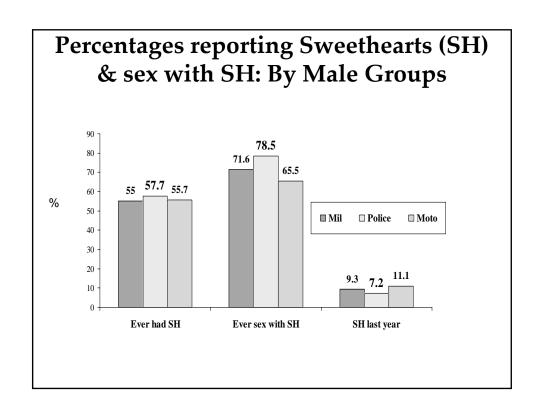
Moto-taxi driver

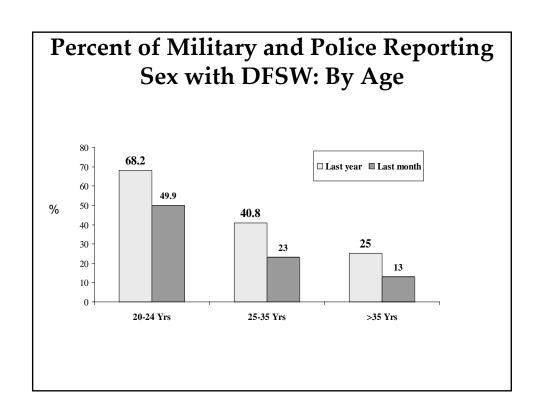
Demographic characteristics

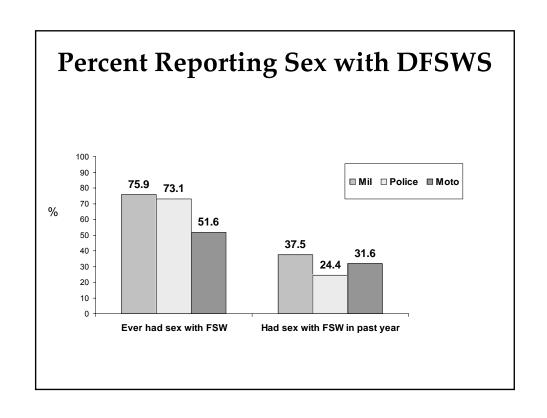
	Mil	Pol	Moto
	675	676	947
Mean age (median), year	35.7(36)	37.8(37)	32.7(32)
% Age group ≤ 25	7.8	0.6	17.5
Mean age first marriage (median) % Of married currently living with	24.4(25)	25.7(25)	24(23)
spouse	69.6	89.6	79.5
Mean # years of schooling (median)	6.9(8)	9.2(9)	7.3(7)
Mean monthly income in \$ (median)	29.6 (25)	34.8 (30)	50 (50)
% Travel > 1 month in past year	39.7	19.6	21.5

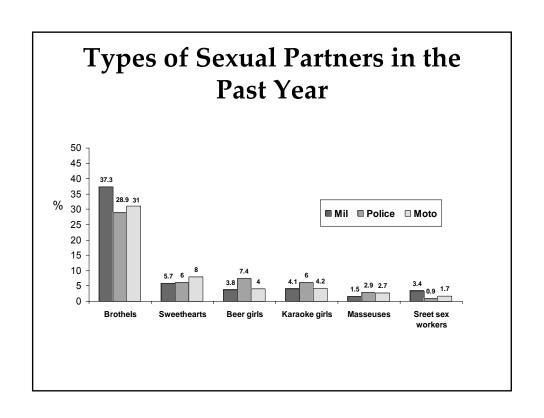
Sexual behaviors

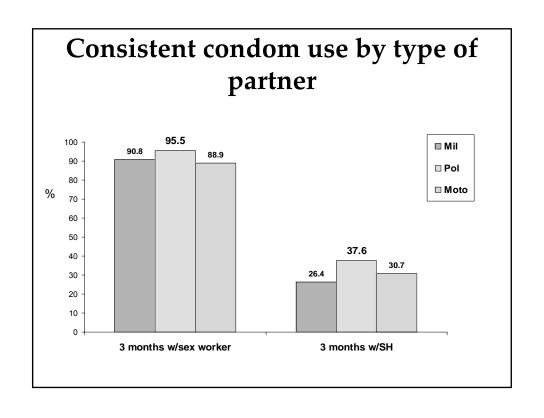
	Mil	Pol	Moto
Many are at first any (madism)	668	673	890
Mean age at first sex (median)	21.1(21)	23(23)	21.7(21)
First sexual partner, %			
Wife	33.4	42.7	43.6
Sweetheart	28.8	31.5	27.8
DFSW	34.8	22.7	26.9
IDFSW	0.2	1.8	0.3
Mean # life time partner (median)	23.1(10)	17.3(10)	12.7(5)
Mean # partner last year (median)	3(1)	2.7(1)	2.9(1)

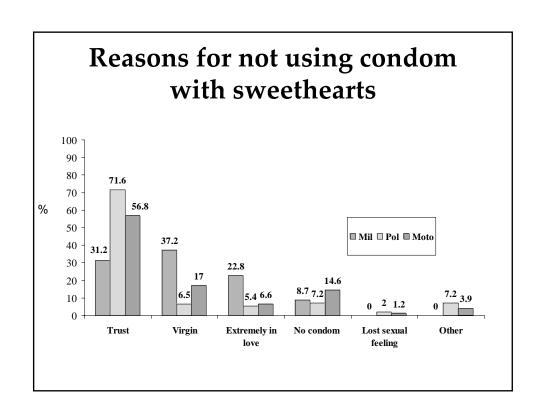






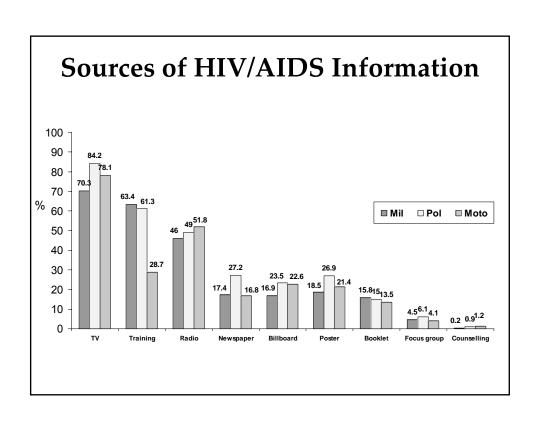


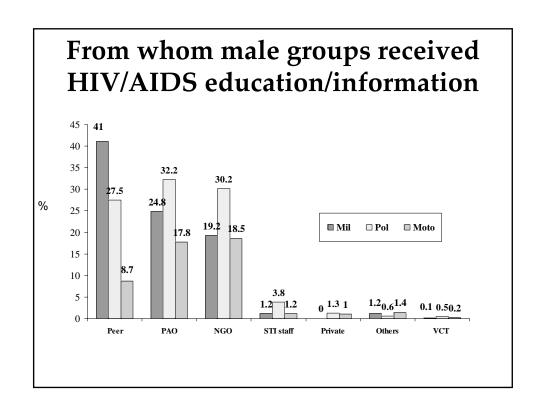


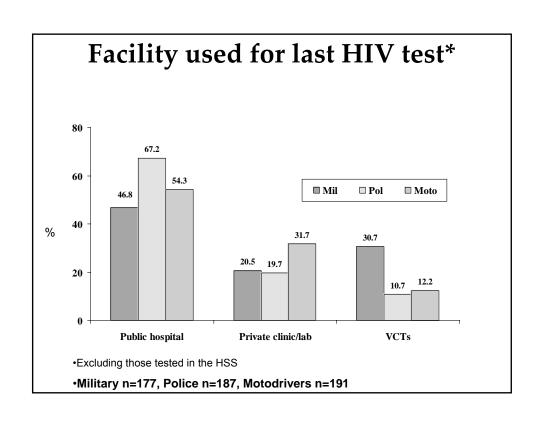


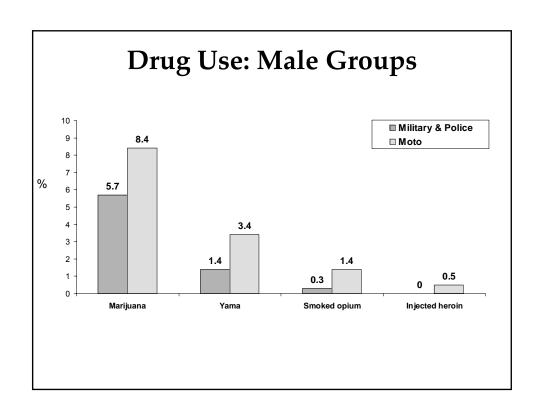
Reported urethral discharge & care sought
at last episode of discharge

	Mil 675	Pol 676	Moto 947
Urethral discharge last year	4.3	2.3	2.7
	N=39	N=24	N=31
Pharmacy	38.1	59.6	41.8
Public hospital/ clinic	14.2	20.3	28.3
Private clinic	15.6	7.2	23
Traditional healer	16.5	10.9	5.5
NGOs STD clinics	4.6	0	1.4
No treatment	4	2.1	0
Others	7	0	0









BSS Trends 1997-2003

Are there any changes in risk behaviors over time?

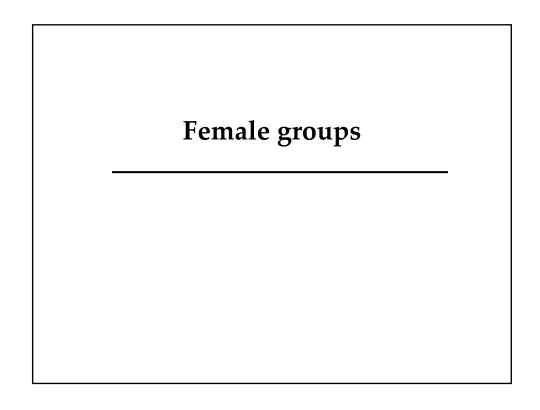
Trend Analysis

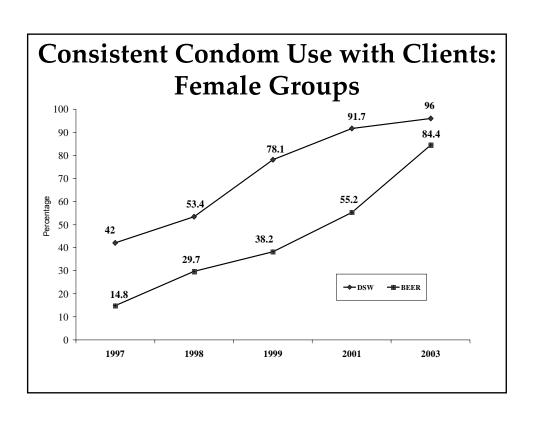
- Datasets were combined across different rounds of BSS over a five-year period
- Only 5 original provinces from 1997-2003 (Phnom Penh, Sihanouk Ville, Kampong Cham, Battambang and Siem Reap) were compared
- Only main indicators were compared: frequency of commercial sex, number of sexual partners, condom use

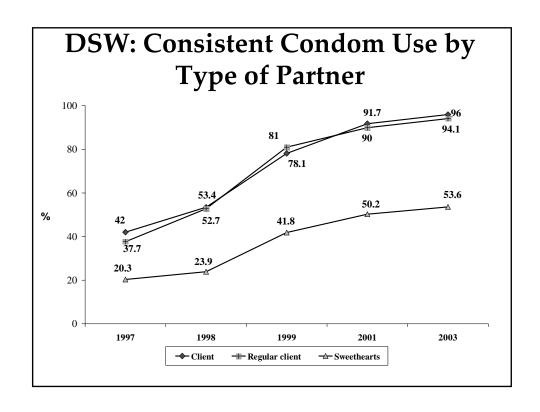
Sample Sizes: All BSS

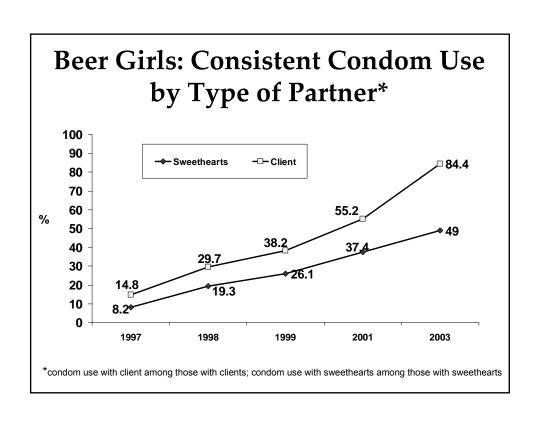
	BSS I	BSS II	BSS III	BSS V	BSS VI
DSWs (brothel based)	245*	804	792	569	822
Beer Promoters	581	406	379	402	513
Karaoke	-	-	-	163**	279
Policemen	210	405	674	498	330
Military	195	344	808	678	334
Moto-taxi drivers	570	756	746	651	472
Total	4,356	4,275	3,400	2,961	2750

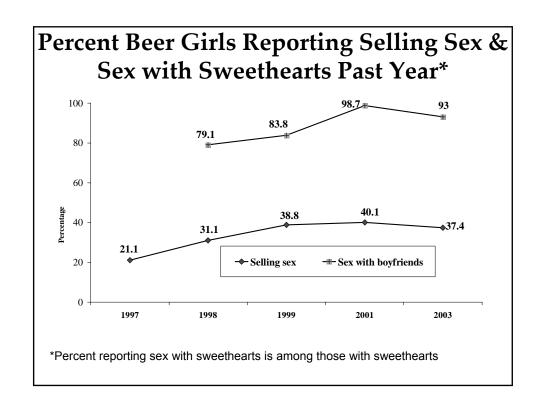
^{*} Phnom Penh and Siem Reap, ** Kampong Cham and Sihanouk Ville

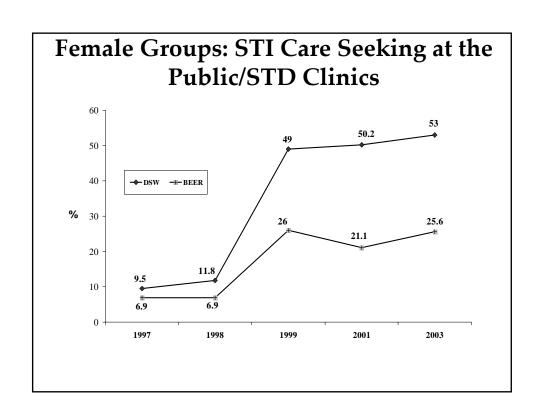


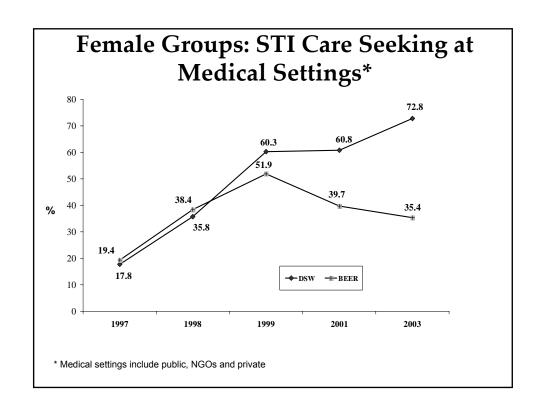


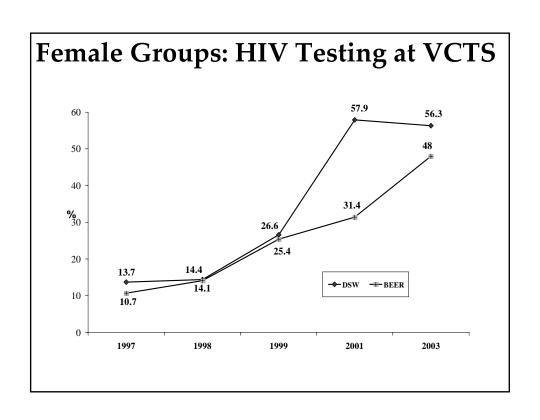




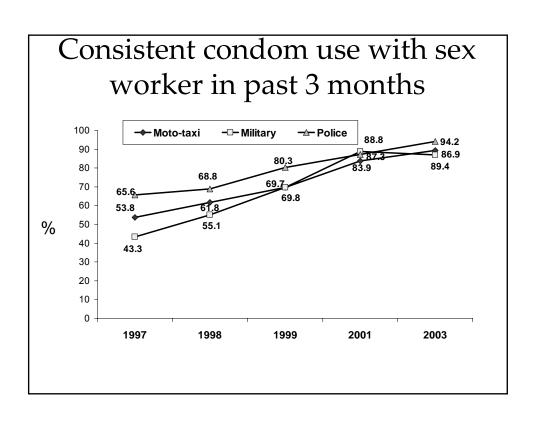


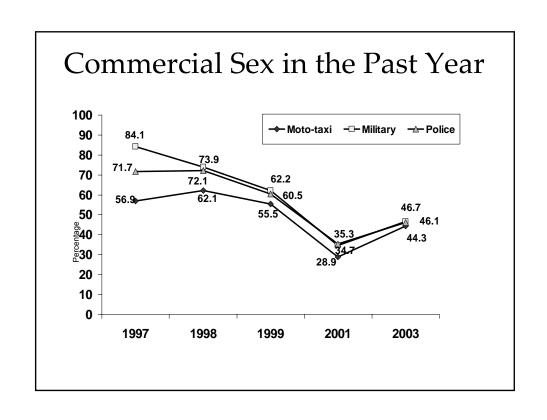


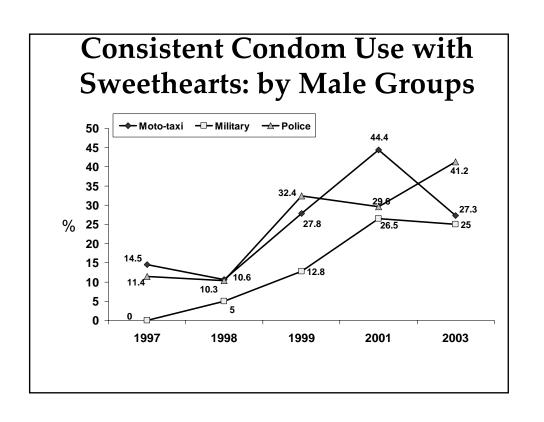


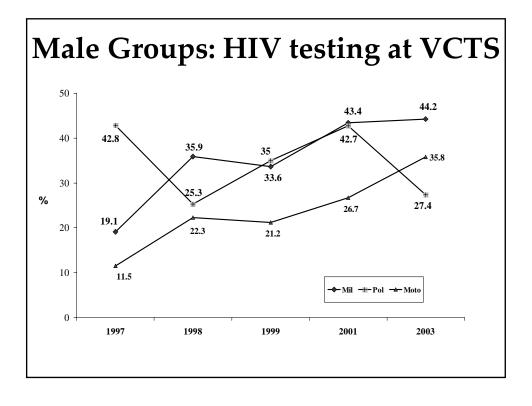


Male groups









Conclusions: Female Groups (1)

- DFSW and IDFSW remain very mobile
- IDFSW with sweethearts reported high frequency of sex with SH and some of them considered their sweethearts as sources of income
- There is overlap between DFSWs and IDFSWs:
 - About 22% of DFSW reported working previously as Karaoke workers and about 10% worked as Beer girls
 - About 10% of Beer and Karaoke women reported working previously in other entertainment places

Conclusions: Female Groups (2)

- Female groups reported using condoms more consistently with clients than with sweethearts
- Trust was the main reason for non use of condom with sweethearts
- Prevalence of self-reported vaginal discharge in female groups is high

Conclusions: Female Groups (3)

STI Care seeking is different by female groups:

- IDFSWs go first to the pharmacy
- DFSWs go first to the public STI clinic
- > 90% of DFSWS and 73% of IDFSW reported receiving recent HIV/AIDS information/education
- Participation in HIV education and TV are the main sources of HIV/AIDS information

Conclusions: Female Groups (4)

- NGOs provide more HIV/AIDS information than PAO to IDFSWs
- VCT was the site most often reported for last HIV test among Karaoke Workers and DFSWs
- About 50% of the women in female groups want to keep it secret if any member of their families become infected with HIV
- Report of drug use was still low among female group though DFSW and Karaoke workers reported higher use of amphetamine (Yama)

Conclusions: Male Groups (1)

- Younger men (20-24) purchase more commercial sex than older men
- Brothels are the most common places for buying sex services
- Men use more condom with sex workers than with other partners

Conclusions: Male Groups (2)

- Few men reported urethral discharge
- Pharmacies are still the first source of STI care for men with urethral discharge
- > 80% of male groups reported receiving recent HIV/AIDS information
- The most reported sources of HIV/AIDS information are TV, participation in HIV/AIDS education, and radio

Conclusions: Male Groups (3)

- Most HIV/AIDS education to male groups was provided by peer educators, followed by PAO and NGOs
- VCTs are the least reported facilities for last HIV test in male sentinel groups
- Many moto-taxi drivers (38.6%) reported HIV test prior to getting married
- Few male groups reported using drugs

Conclusions: Trends in Risk Behavior (1)

- Consistent condom use among female groups continues to increase over time
- Although consistent condom use among DFSWs is approaching 100% in 2003, condom use with sweethearts remains low
- Among Beer girls, consistent condom use with both clients and sweethearts continues to increase, but condom use with all types of partners remains low
- Consistent condom use with sex workers increased among male groups

Conclusions: Trends in Risk Behavior (2)

- Less men in all groups use commercial sex services
- More DFSWs are first seeking medical care for STI symptoms
- Medical care seeking for STI symptoms have not increased among IDFSWs
- Although more men are using VCT than in the past, still less men than women use VCT services

Recommendations (1)

- Future rounds of BSS should include young men
- Efforts are needed to sustain high consistent condom use with commercial partners
- There is a need for innovative approaches to address sexual risk with sweethearts

Recommendation (2)

- STI services should work to find effective approaches to target men and IDFSWs
- Though VCTs are expanding (~ 50 VCTs in 18 provinces), they should be better promoted
- The focus on sex workers needs to be maintained and should address risk from their non paying partners

Recommendation (3)

- Greater access to VCTs is needed as hospitals and private clinics provide less counseling with testing than VCTs
- Condom promotion and risk reduction have been highly successful to date in Cambodia; program efforts must be maintained to sustain these changes

Acknowledgments









Our
Special
thanks and
appreciation
to institutions and
organizations who
provide management,
technical and financial
support to this study